Clinical progress in autism genetics and treatment

Systems biology of autism: from basic science to therapeutic strategies Sept 9-12, 2012

Gholson Lyon, M.D. Ph.D.

Conflicts of Interest

 I do not receive salary compensation from anyone other than my current employer, CSHL.

 Any revenue that I earn from providing medical care in Utah is donated to UFBR for genetics research.

Industrialization of Genome Sequencing – Just like what happened in development of MRI

- 09/11/12
 <u>Illumina Announces Expedited Individual Genome</u>

 Sequencing Service (IGS)
- 09/11/12
 Illumina and Partners HealthCare Announce Alliance to Introduce Next-Generation Sequencing Clinical Interpretation and Reporting Tools
- 09/11/12
 Illumina Launches TruSightTM Targeted Sequencing
 Content Sets

- Seguin E. 1866, Idiocy and its treatment by the physiological method.
- "our incomplete studies do not permit actual classification; but it is better to leave things by themselves rather than to force them into classes which have their foundation only on paper".

OBSERVATIONS ON AN ETHNIC CLASSIFICATION OF IDIOTS *

J. LANGDON H. DOWN M.D., London

London Hospital Clinical Lecture Report. 3, 259-262, 1866.

"Those who have given any attention to congenital mental lesions, must have been frequently puzzled how to arrange, in any satisfactory way, the different classes of this defect which may have come under their observation. Nor will the difficulty be lessened by an appeal to what has been written on the subject. The systems of classification are generally so vague and artificial, that, not only do they assist but feebly, in any mental arrangement of the phenomena represented, but they completely fail in exerting any practical influence on the subject."

Diagnostic Criteria for 299.00 Autistic Disorder

Diagnostic and Statistical Manual of Mental Disorders: DSM IV

- (I) A total of six (or more) items from (A), (B), and (C), with at least two from (A), and one each from (B) and (C)
- (A) qualitative impairment in social interaction, as manifested by at least two of the following:
- 1. marked impairments in the use of multiple nonverbal behaviors such as eye-to-eye gaze, facial expression, body posture, and gestures to regulate social interaction
- 2. failure to develop peer relationships appropriate to developmental level
- 3. a lack of spontaneous seeking to share enjoyment, interests, or achievements with other people, (e.g., by a lack of showing, bringing, or pointing out objects of interest to other people)
- 4. lack of social or emotional reciprocity (note: in the description, it gives the following as examples: not actively participating in simple social play or games, preferring solitary activities, or involving others in activities only as tools or "mechanical" aids)
- (B) qualitative impairments in communication as manifested by at least one of the following:
- 1. delay in, or total lack of, the development of spoken language (not accompanied by an attempt to compensate through alternative modes of communication such as gesture or mime)
- 2. in individuals with adequate speech, marked impairment in the ability to initiate or sustain a conversation with others
- 3. stereotyped and repetitive use of language or idiosyncratic language
- 4. lack of varied, spontaneous make-believe play or social imitative play appropriate to developmental level
- (C) restricted repetitive and stereotyped patterns of behavior, interests and activities, as manifested by at least two of the following:
- 1. encompassing preoccupation with one or more stereotyped and restricted patterns of interest that is abnormal either in intensity or focus
- 2. apparently inflexible adherence to specific, nonfunctional routines or rituals
- 3. stereotyped and repetitive motor mannerisms (e.g hand or finger flapping or twisting, or complex whole-body movements)
- 4. persistent preoccupation with parts of objects
- (II) Delays or abnormal functioning in at least one of the following areas, with onset prior to age 3 years:
- (A) social interaction
- (B) language as used in social communication
- (C) symbolic or imaginative play
- (III) The disturbance is not better accounted for by Rett's Disorder or Childhood Disintegrative Disorder

1957 & 1964 Albert Lasker Clinical Medical Research Award

Nathan Kline



1957 - For his demonstrations of the value of Rauwolfia derivatives, especially reserpine, in the treatment of mental and nervous disorders.

1964 - For the introduction and use of iproniazid in the treatment of severe depression.


1987 Albert Lasker Clinical Medical Research Award



Mogens Schou

For his landmark systematic clinical trials of lithium as therapy and prophylaxis for manic depressive illness, which initiated a revolution in the treatment of mental disease.

1988 Albert Lasker Clinical Medical Research Award Vincent Dole



For postulating the physiological basis of narcotic addiction and for developing methadone treatment for heroin addiction.

2006 Albert Lasker Clinical Medical Research Award Aaron Beck
University of Pennsylvania

Aaron Beck

For the development of cognitive therapy, which has transformed the understanding and treatment of many psychiatric conditions, including depression, suicidal behavior, generalized anxiety, panic attacks, and eating disorders.

Medications commonly used for autism, mental retardation and/or aggression

- clonidine
- guanfacine
- risperidone
- haloperidol
- quetiapine
- aripiprazole
- lithium
- valproic acid
- methylphenidate
- amphetamines
- fluoxetine

- citalopram
- Trazodone
- benzodiazepines

Infrequently used-

- chlorpromazine
- clozapine
- other SSRIs, SSIs, or TCAs.

Postraumatic Stress Disorder and Reactive Attachment Disorder: Outcome in An Adolescent

Presenter: Gholson J. Lyon, M.D., Ph.D. Discussants: Barbara Coffey, M.D., M.S. and Raul Silva, M.D.

NYU Child Study Center New York, New York

JOURNAL OF CHILD AND ADOLESCENT PSYCHOPHARMACOLOGY Volume 18, Number 6, 2008

© Mary Ann Liebert, Inc.

Pp. 641–646

DOI: 10.1089/cap.2008.1863

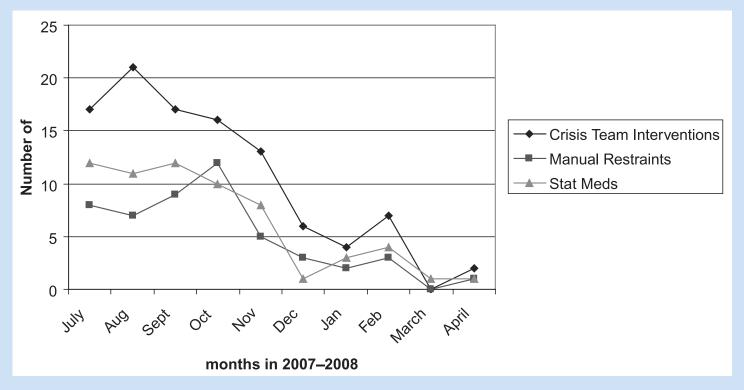


FIG. 1. Number of incidents including crisis team interventions (calls overhead for assistance), manual restraints, and urgent medications (by mouth or intramuscular) for each month during the course of this patient's hospitalization.

"We don't have to look for a model organism anymore, because we are the model organisms."

Sydney Brenner, Nobel Laureate,
 quote in 2008

Rare Variants – CNVs, SNVs, indels, etc... in Rare AND Common diseases

High Frequencies of De Novo CNVs in Bipolar Disorder and Schizophrenia

Dheeraj Malhotra, ^{1,2,22} Shane McCarthy, ²² Jacob J. Michaelson, ^{1,2} Vladimir Vacic, ^{15,22} Katherine E. Burdick, ²³ Seungtai Yoon, ^{5,22} Sven Cichon, ^{10,11,12} Aiden Corvin, ¹⁷ Sydney Gary, ²² Elliot S. Gershon, ²¹ Michael Gill, ¹⁷ Maria Karayiorgou, ¹⁸ John R. Kelsoe, ^{2,4,20} Olga Krastoshevsky, ¹⁹ Verena Krause, ¹⁹ Ellen Leibenluft, ⁷ Deborah L. Levy, ¹⁹ Vladimir Makarov, ^{5,22} Abhishek Bhandari, ^{1,2,22} Anil K. Malhotra, ⁶ Francis J. McMahon, ¹⁴ Markus M. Nöthen, ^{10,11,16} James B. Potash, ⁸ Marcella Rietschel, ¹³ Thomas G. Schulze, ⁹ and Jonathan Sebat^{1,2,3,4,22,*}

Deep resequencing of GWAS loci identifies independent rare variants associated with inflammatory bowel disease

Manuel A Rivas¹⁻³, Mélissa Beaudoin^{4,23}, Agnes Gardet^{5,23}, Christine Stevens^{2,23}, Yashoda Sharma⁶, Clarence K Zhang⁶, Gabrielle Boucher⁴, Stephan Ripke^{1,2}, David Ellinghaus⁷, Noel Burtt², Tim Fennell², Andrew Kirby^{1,2}, Anna Latiano⁸, Philippe Goyette⁴, Todd Green², Jonas Halfvarson⁹, Talin Haritunians¹⁰, Joshua M Korn², Finny Kuruvilla^{2,11}, Caroline Lagacé⁴, Benjamin Neale^{1,2}, Ken Sin Lo⁴, Phil Schumm¹², Leif Törkvist¹³, National Institute of Diabetes and Digestive Kidney Diseases Inflammatory Bowel Disease Genetics Consortium (NIDDK IBDGC)¹⁴, United Kingdom Inflammatory Bowel Disease Genetics Consortium¹⁴, International Inflammatory Bowel Disease Genetics Consortium¹⁴, Marla C Dubinsky¹⁵, Steven R Brant^{16,17}, Mark S Silverberg¹⁸, Richard H Duerr^{19,20}, David Altshuler^{1,2}, Stacey Gabriel², Guillaume Lettre⁴, Andre Franke⁷, Mauro D'Amato²¹, Dermot P B McGovern^{10,22}, Judy H Cho⁶, John D Rioux⁴, Ramnik J Xavier^{1,2,5} & Mark J Daly^{1,2}

Evolution and Functional Impact of Rare Coding Variation from Deep Sequencing of Human Exomes

Jacob A. Tennessen, ^{1*} Abigail W. Bigham, ^{2*}† Timothy D. O'Connor, ^{1*} Wenqing Fu, ¹ Eimear E. Kenny, ³ Simon Gravel, ³ Sean McGee, ¹ Ron Do, ^{4,5} Xiaoming Liu, ⁶ Goo Jun, ⁷ Hyun Min Kang, ⁷ Daniel Jordan, ⁸ Suzanne M. Leal, ⁹ Stacey Gabriel, ⁴ Mark J. Rieder, ¹ Goncalo Abecasis, ⁷ David Altshuler, ⁴ Deborah A. Nickerson, ¹ Eric Boerwinkle, ^{6,10} Shamil Sunyaev, ^{4,8} Carlos D. Bustamante, ³ Michael J. Bamshad, ^{1,2}‡ Joshua M. Akey, ¹‡ Broad GO, Seattle GO, on behalf of the NHLBI Exome Sequencing Project

Some Definitions ...

- The words "penetrance" and "expressivity", defined classically as:
- Penetrance: whether someone has ANY symptoms of a disease, i.e. all or none, 0% or 100%. Nothing in between.
- Expressivity: how much disease (or how many symptoms) someone with 100% penetrance has.
- This has led to endless confusion!
- Some just use the word "penetrance" to mean the expressivity of disease, i.e. incomplete penetrance, and maybe we should combine the two terms into ONE word with the full expression from 0-100% of phenotypic spectrum.

Definitions. It is unknown what portion of autism will be oligogenic vs. polygenic

- Oligogenic multiple mutations together contributing to aggregate disease, BUT with only 1 mutation of ~ >10% penetrance (or "effect size) in EACH person.
- Polygenic Dozens to hundreds of mutations in different genes in the SAME person, together contributing to the disease in the SAME person, hence additive and/or epistatic contribution with ~0.01-1% penetrance for each mutation.

Estimating the proportion of variation in susceptibility to schizophrenia captured by common SNPs

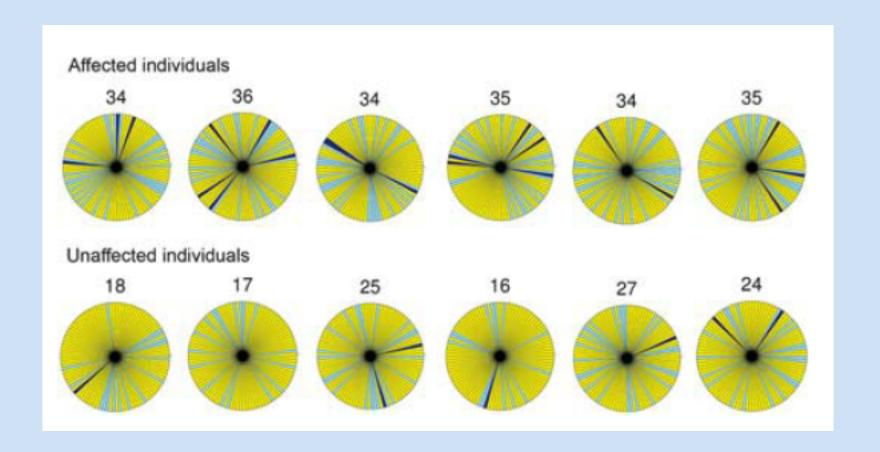
S Hong Lee^{1,2}, Teresa R DeCandia^{3,4}, Stephan Ripke^{5,6}, Jian Yang^{2,7}, The Schizophrenia Psychiatric Genome-Wide Association Study Consortium (PGC-SCZ)⁸, The International Schizophrenia Consortium (ISC)⁸, The Molecular Genetics of Schizophrenia Collaboration (MGS)⁸, Patrick F Sullivan⁹, Michael E Goddard^{10,11}, Matthew C Keller^{3,4,12}, Peter M Visscher^{1,2,7,12} & Naomi R Wray^{1,2,12}

NATURE GENETICS ADVANCE ONLINE PUBLICATION

Received 16 August 2011; accepted 17 January 2012; published online 19 February 2012; doi:10.1038/ng.1108

"Of complex genetic diseases, schizophrenia has perhaps been the subject of the most speculation and debate relating to its genetic architecture^{4,5}, and the relative importance of common causal variants remains controversial^{6,7}."

Example of Polygenic Model



Penetrance Issues

- We do not really know the penetrance of pretty much ALL mutations in humans, as we have not systematically sequenced or karyotyped any genetic alteration in Thousands to Millions of randomly selected people, nor categorized into ethnic classes, i.e. clans.
- There is a MAJOR clash of world-views, i.e. do single mutations drive outcome predominately, or are the results modified substantially by genetic background and/or environment? i.e. is there really such a thing as genetic determinism for MANY mutations?


"Biological Indeterminacy"

 Bateson became famous as the outspoken Mendelian antagonist of Walter Raphael Weldon, his former teacher, and Karl Pearson who led the biometric school of thinking. This concerned the debate over saltationism versus gradualism (Darwin had been a gradualist, but Bateson was a saltationist). Later, Ronald Fisher and J.B.S. Haldane showed that discrete mutations were compatible with gradual evolution: see the modern evolutionary synthesis.


Beyond our Kuhnian inheritance

A recent lecture by Prof Greg Radick questions our scientific inheritance, through textbook histories of genetics and Thomas Kuhn's legacy http://www.guardian.co.uk/science/the-h-word/2012/aug/28/thomas-

kuhn



Vs.

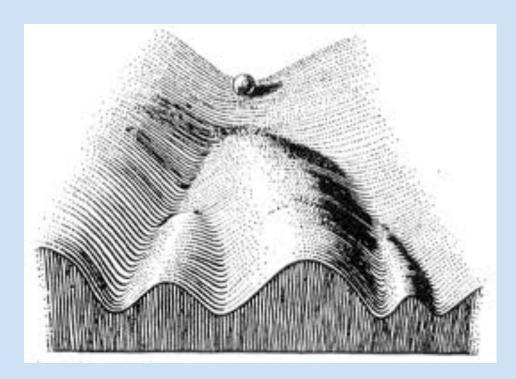


Walter Frank Raphael Weldon

William Bateson

Forthcoming by Greg Radick. Scholarly edition of W. F. R. Weldon's Theory of Inheritance (1904-1905), coedited with Annie Jamieson.

Waddington claimed that canals form in the epigenetic landscape during evolution, and that this heuristic is useful for understanding the unique qualities of biological robustness.



The canalisation metaphor suggests that phenotypes are very robust to small perturbations, for which development does not exit the canal, and rapidly returns back down, with little effect on the final outcome of development. But perturbations whose magnitude exceeds a certain threshold will break out of the canal, moving the developmental process into uncharted territory. Strong robustness up to a limit, with little robustness beyond, is a pattern that could increase <u>evolvability</u> in a fluctuating environment.

The genetic basis of a new syndrome with severe developmental delay and cardiac abnormalities.

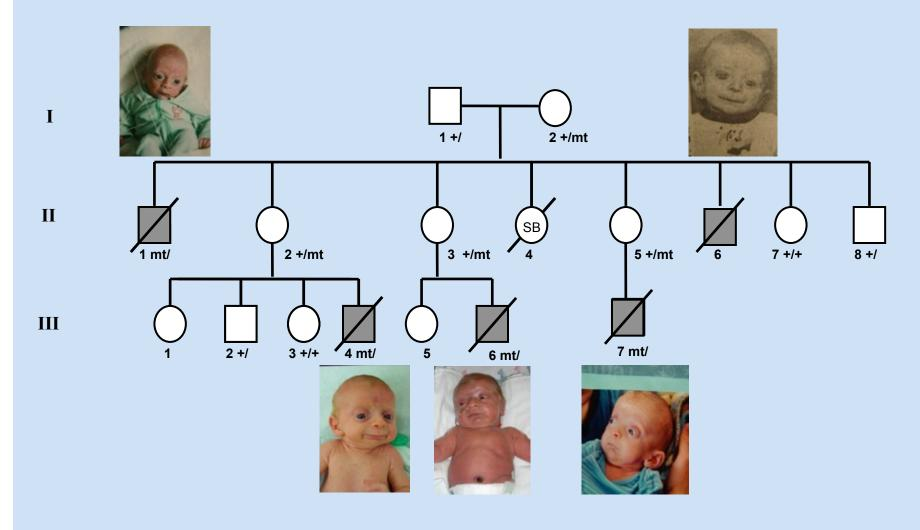
ARTICLE

Using VAAST to Identify an X-Linked Disorder Resulting in Lethality in Male Infants Due to N-Terminal Acetyltransferase Deficiency

Alan F. Rope,¹ Kai Wang,²,¹9 Rune Evjenth,³ Jinchuan Xing,⁴ Jennifer J. Johnston,⁵ Jeffrey J. Swensen,⁶,⁷ W. Evan Johnson,⁶ Barry Moore,⁴ Chad D. Huff,⁴ Lynne M. Bird,⁶ John C. Carey,¹ John M. Opitz,¹,⁴,⁶,¹0,¹¹ Cathy A. Stevens,¹² Tao Jiang,¹³,¹⁴ Christa Schank,⁶ Heidi Deborah Fain,¹⁵ Reid Robison,¹⁵ Brian Dalley,¹⁶ Steven Chin,⁶ Sarah T. South,¹,⁷ Theodore J. Pysher,⁶ Lynn B. Jorde,⁴ Hakon Hakonarson,² Johan R. Lillehaug,³ Leslie G. Biesecker,⁵ Mark Yandell,⁴ Thomas Arnesen,³,¹⊓ and Gholson J. Lyon¹⁵,¹8,²0,*

The American Journal of Human Genetics 89, 1–16, July 15, 2011

Family now in October 2011, with five mutation-positive boys dying from the disease.



The Biology of MENTAL DEFECT

BY
LIONEL S. PENROSE, M.A., M.D.

WITH A PREFACE BY
PROFESSOR J. B. S. HALDANE, F.R.S.



GRUNE & STRATTON
New York
1949



Plate VII—Mongolism in two imbecile brothers aged 10 (Colchester Survey, 1938, Case No. 750) and 5 years, with a normal child aged $2\frac{1}{2}$ years.

As compared with the normal child, the younger mongoloid is seen to have a small head, decreased stature and dysplastic features. The characteristic fold of skin covering the inner canthus of each eye (epicanthic fold) was clearly marked in this case.



Reginald Langdon Down was the first to describe the pattern of creases in the palm in Down's syndrome patients. He drew this sketch in 1908.

Published in "Biology of Mental Defect", by Lionel Penrose, 1949 And "John Langdon Down: A Caring Pioneer", by O Conor Ward, 1998.





Mary A, the first Down's syndrome patient admitted to Normansfield, photographed when she was 19 and again when she was 55. She lived to the age of 58.



Florence T, a Down's syndrome patient at Normansfield. Photographed in 1886 when she was seven and again in 1899 aged 20.



Langdon Down began to take clinical photographs in 1862. His first photograph of an Earlswood resident with Down's syndrome was this unnamed girl in the 1865 series. She was probably the first ever Down's syndrome patient to be photographed.


 $Langdon\ Down's\ personal\ patients\ with\ his\ syndrome^2$

Name	Age Admitted	Date Admitted	Outcome	Comment
Mary A	19	12.5.68	Died 190 7 , age 58	Cardiac failure, Alzheimer's
Cecelia GA	10	7.6.68	Died 31.1.70, age 12	Fatal scarlet fever
Herbert H	8	15.7.68	Discharged 10.10.68	
Edward GP	11	1.5.69	Died 1908, age 50	improved
Laura M	7	5.4.69	Died 5.4.77, age 15	Tuberculosis: Query
Walter AP	4	4.11.75	Discharged 27.1.77	Masturbation cured
Margaret DE	11	14.4.74	Died 15.5.74, age 11	Fatal scarlet fever
Norah MT	12	23.4.74	Died 26.6.74, age 12	Acute Bronchitis
James DKW	5	10.1.77	Died 30.12.77, age 12	
			1111, 1180 12	Pneumonia
Norman MB	10	14.2.77	Died 12.1.12, age 45	Alzheimer's?
Гhomas N	6	13.11.77	Died 1896, age 25	Cardiac failure
Margaret AW	4	11.3.80	Died 1885, age 9	Sudden death on holiday
George HW	6	27.3.80	Died 27.11.80, age 7	Laryngo bronchitis, croup
Cathy MS	9	28.3.82	Died 20.8.82, age 9	Bronchitis and pneumonia
ucy EN	11	22.8.82	Died 3.11.85, age 14	Broncho- pneumonia, cardiac
da FH	15	2.12.82	Ali 1005	failure
lizabeth G	5	27.10.83	Alive 1895	Υ .
lorence ET	7	8.3.86	Discharged 16.2.87 Alive 1895	Improved
avid AH	6	5.4.72		т
	Ü	0.4.72	Died 1915. age 49	Late onset of blindness and
onstance AW	13	31.7.86	To 1	deafness
nn MR	17		- · ·	Improved
ohn GT	15			Improved Alzheimer's?

Down Syndrome



Down Syndrome



Christopher Joseph "Chris" Burke (born August 26, 1965) is an American actor and folk singer, who lives with Down syndrome, who has become best known for his character Charles "Corky" Thacher on the television series Life Goes On.

And there are people with Mosaic Down Syndrome, who are much less affected.

Velocardiofacial (22q11.2) Syndrome



16p11.2 deletion









Clinical photographs. (a and b) Proband 2 (de novo deletion 16p11.2). Note long narrow palpebral fissures, short delicate nose, short neck and brachydactyly with 2–3 cutaneous toe syndactyly. (c and d) Mother of proband 3 (both with deletions). Note her large ears, smooth philtrum and short fifth toes.



16p11.2 duplication



Clinical photographs. (e) Proband 5 who has a maternally inherited duplication. (f) Proband 5 (note smooth philtrum) and her healthy duplication positive sister. (g) Duplication positive mother of proband 5, who also has a smooth philtrum. (h) Proband 6 (inherited duplication and oliogohydramnios sequence). Note her frontal bossing, receding hairline, hypoplastic supraorbital ridges and smooth philtrum. (i) Proband 6's right hand showing fifth finger clinodactyly.



16p11.2 deletion, not in mother or father, only in child.

5 years old, but developmental age of 2 year old.
Speaks a few words, almost unintelligible.
Very hyperactive.
Can be withdrawn and has at times been diagnosed with "autism".

Curre	ent Diagr	noses under	Evaluation (DSM IV-TR)
AXIS	I	299.00	Autism Disorder
		314.01	Attention-Deficit-Hyperactivity Disorder, Combined Type
AXIS	II	V71.09	No Diagnosis
AXIS	III	16p11.2	Microdeletion
AXIS	IV		Psychosocial Stressors: Moderate(Adaptive/Behavioral and
		,	Educational/Learning Problems)
AXIS	V		Current GAF: 60

Assessment Procedures:

Wechsler Preschool and Primary Scale of Intelligence (WPPSI)

Wide Range Achievement Test 4rd Edition (WRAT-4)

Test of Memory and Learning 2 (TOMAL, 2)

Beery VMI 6th Edition (Beery-Buktenica Developmental Test of Visual-Motor Integration, 6th Edition; Visual Perception, 6th Edition; Motor Coordination, 6th Ed)

Wide Range Assessment of Visual Motor Abilities (WRAVMA)

Conners' Comprehensive Behavior Rating Scales (CBRS) (Parent Report)

The Social Responsiveness Scale

Autism Diagnostic Interview Revised (ADI-R)

Mental Status Examination

Steinmann Neuropsychiatric Developmental Questionnaire

CNS Vital Signs Neuropsychological Screening

Clinical Interview with Patient

Clinical Interview with Parent

Clinical Observations

Review of Medical, Psychiatric, and Scholastic Records



James Henry Pullen, the idiot savant who designed the prize winning exhibit for the Paris exhibition in 1867, dressed in the admiral's uniform which he accepted in return for not pursuing his plan to marry. He also designed a realistic model of the Great Eastern, a famous transatlantic vessel built by Brunel.

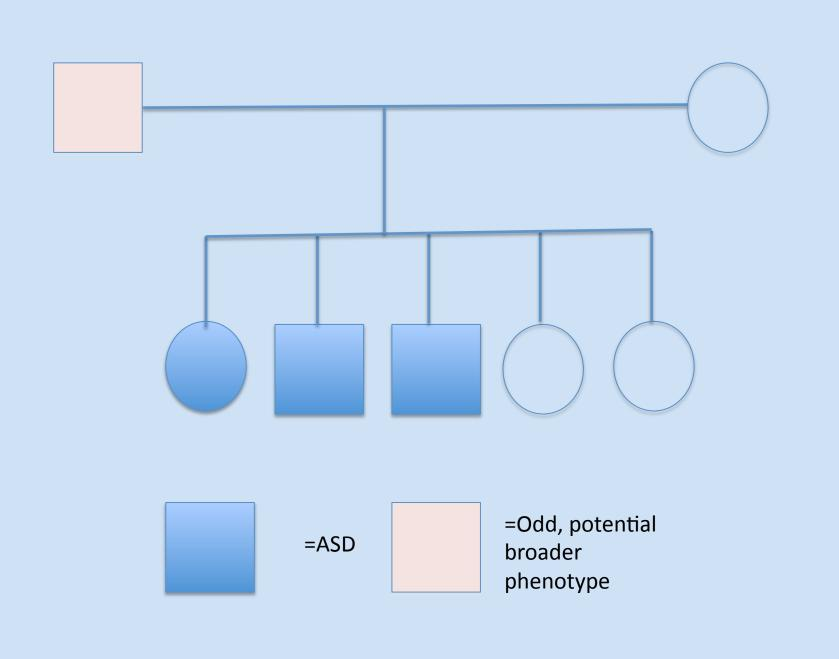
Master Craftsman
Most famously designed The Great
Eastern, a 10 foot long model ship
with incredible detail.

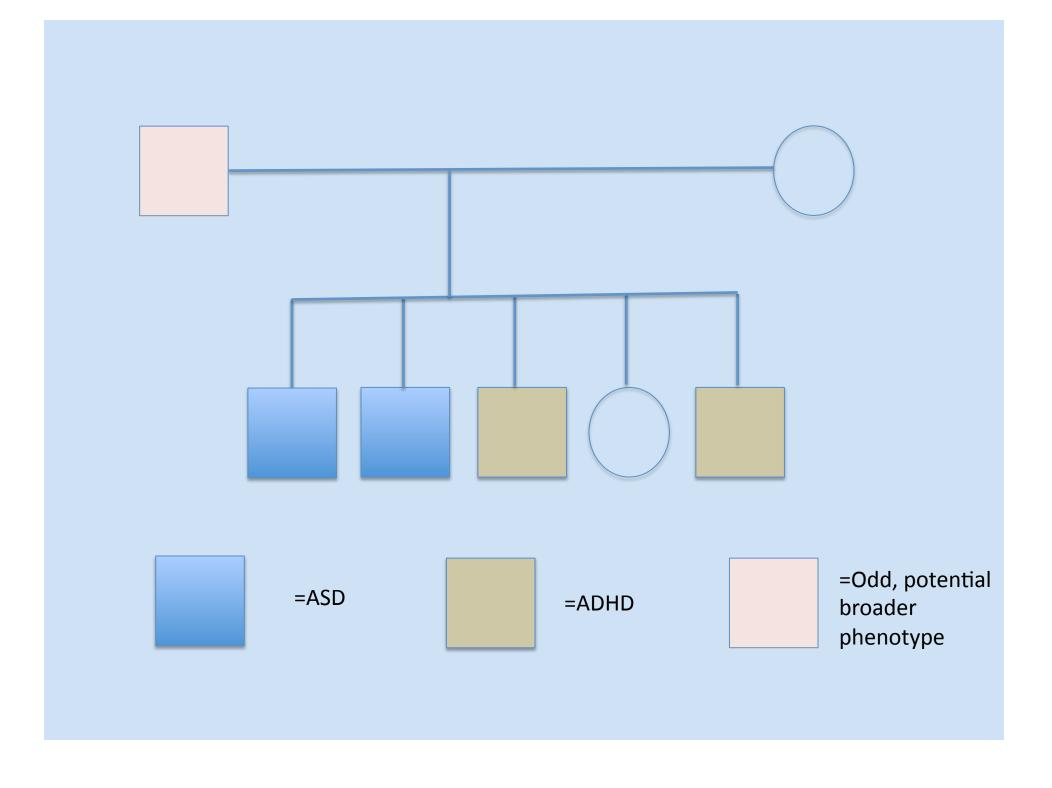
Deaf and nearly mute – Nonverbal,
Obsessed with one topic of
building things.
Thought to be mentally retarded.
Usually quiet and reserved, but
sometimes was intolerant of
advice, suspicious of strangers, and
ill-tempered and violent.

"The clinical and pathological evidence of a pervasive developmental disorder points to a retrospective diagnosis of autism."

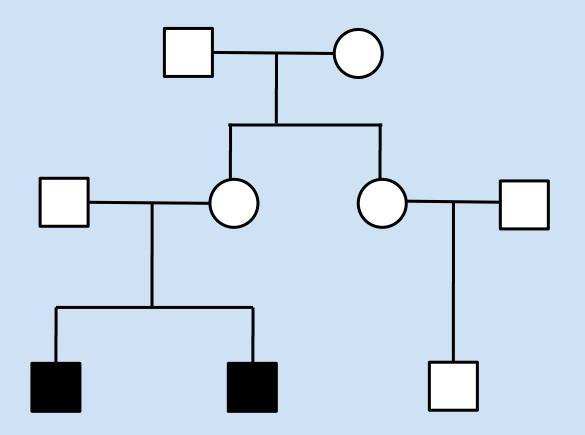
Sibling Defense Theory

- Defense or modifier Genes? mutations that somehow protect against or modify the effects of a primary mutation.
- Or, can female gender also somehow be protective with certain mutations?
- Henry Pullen was one of 13 children, but only 3 lived to adult life. His brother, William, was also institutionalized and had exceptional artistic skills. Their parents were first cousins.





New Syndrome with Mental Retardation, "Autism", "ADHD"



Likely X-linked or Autosomal Recessive, with X-linked being supported by extreme X-skewing in the mother

Dysmorphic **Mental Retardation** 1.5 years old 3.5 years old "autism" "ADHD" Hearing difficulties 3 years old 5 years old

Workup Ongoing for past 10 years

- Numerous genetic tests negative, including negative for Fragile X and MANY candidate genes.
- Found one missense mutation in a known mental retardation gene, but the mutation is a very conservative nonsynonymous Asp to Glu. Is it relevant or not? What about the whole rest of the genome?

Sequenced whole genomes of Mother, Father and Two Boys, using Complete Genomics

- Sequenced "whole" genomes to obtain noncoding and other non-exonic regions.
- No obvious pathogenic CNVs microarrays normal.
- ~6 million variants total in the 4 people different from Hg19 reference genome.
- No homozygous autosomal recessive mutations found.
- No Nonsense/Frameshift mutations in both boys.
- 2 mutations present in mother and two boys, on Xchromosome, not in father, not in dbSNP135, not in 1000Genomes April 2012 release, and not in NHLBI 6500 Exomes

2 mutations present in mother and two boys, on X-chromosome, not in father, not in dbSNP135, not in 1000Genomes April 2012 release, and not in NHLBI 6500 Exomes

Nonsyn SNV ZNF41 c.1191C>A p.Asp397Glu

Nonsyn SNV TAF1 c.4010T>C p.lle1337Thr

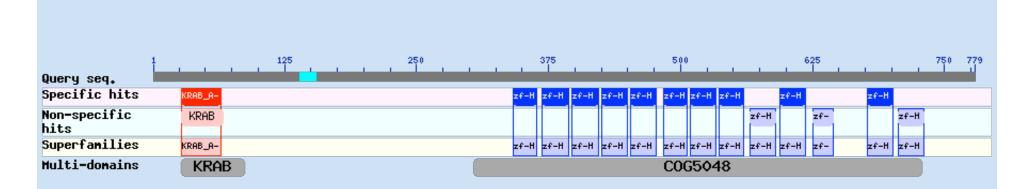
TAF1 RNA polymerase II, TATA box binding protein (TBP)-associated factor, 250kDa

Mutations in the ZNF41 Gene Are Associated with Cognitive Deficits: Identification of a New Candidate for X-Linked Mental Retardation

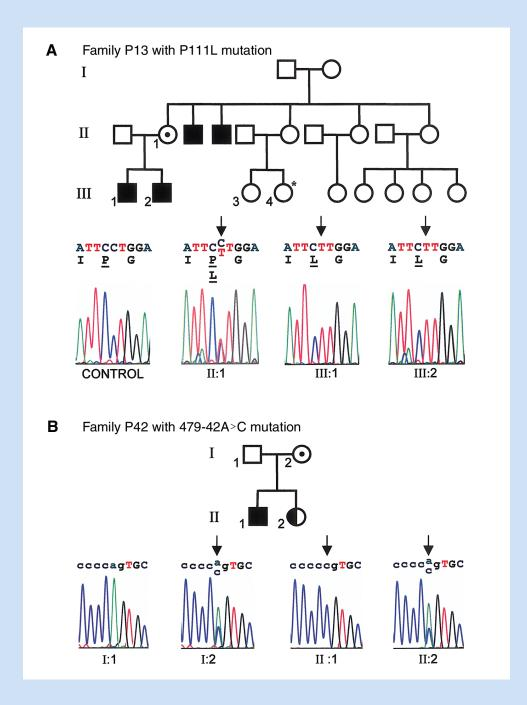
Sarah A. Shoichet,¹ Kirsten Hoffmann,¹ Corinna Menzel,¹ Udo Trautmann,² Bettina Moser,¹ Maria Hoeltzenbein,¹ Bernard Echenne,³ Michael Partington,⁴ Hans van Bokhoven,⁵ Claude Moraine,⁶ Jean-Pierre Fryns,⁷ Jamel Chelly,⁸ Hans-Dieter Rott,² Hans-Hilger Ropers,¹ and Vera M. Kalscheuer¹

¹Max-Planck-Institute for Molecular Genetics, Berlin; ²Institute of Human Genetics, University of Erlangen-Nuremberg, Erlangen-Nuremberg; ³Centre Hospitalier Universitaire de Montpellier, Hôpital Saint-Eloi, Montpellier, France, ⁴Hunter Genetics and University of Newcastle, Waratah, Australia; ⁵Department of Human Genetics, University Medical Centre, Nijmegen, The Netherlands; ⁶Services de Génétique–INSERM U316, CHU Bretonneau, Tours, France; ⁷Center for Human Genetics, Clinical Genetics Unit, Leuven, Belgium; and ⁸Institut Cochin de Génétique Moleculaire, Centre National de la Recherche Scientifique/INSERM, CHU Cochin, Paris

Am. J. Hum. Genet. 73:1341-1354, 2003



- KRAB (Kruppel-associated box) domain -A box.
- The KRAB domain is a transcription repression module, found in a subgroup of the zinc finger proteins (ZFPs) of the C2H2 family, KRAB-ZFPs. KRAB-ZFPs comprise the largest group of transcriptional regulators in mammals, and are only found in tetrapods.
- The KRAB domain is a protein-protein interaction module which represses transcription through recruiting corepressors. The KAP1/ KRAB-AFP complex in turn recruits the heterochromatin protein 1 (HP1) family, and other chromatin modulating proteins, leading to transcriptional repression through heterochromatin formation.



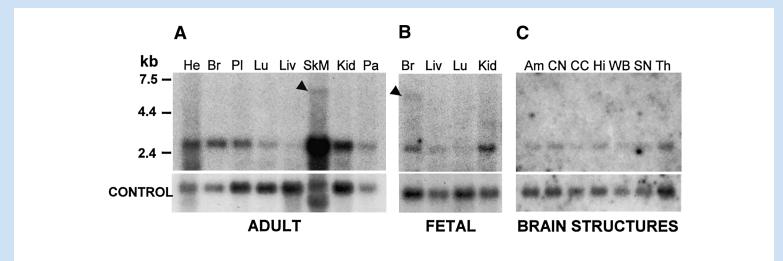


Figure 6 Northern blot hybridization of *ZNF41*, by use of a probe corresponding to nucleotides 621–1099 of *ZNF41* transcript variant 1. *A*, Adult tissues (left to right): heart, brain, placenta, lung, liver, skeletal muscle, kidney, and pancreas. *B*, Fetal tissues (left to right): brain, lung, liver, and kidney. *C*, Adult brain structures (left to right): amygdala, caudate nucleus, corpus callosum, hippocampus, whole brain, substantia nigra, and thalamus. Black arrowheads highlight the presence of a novel 6-kb transcript. *Actin* (*A* and *C*) or *GAPDH* (*B*) served as controls for RNA loading.

Proving Causality

- Will need to find a second, unrelated family with same exact mutation and similar phenotype.
- Can also perform in vitro/in vivo studies and structural modeling, and make knock-in mice and/or test in zebrafish, etc... for biological function.

Genotype First, Phenotype Second AND Longitudinally

Human Molecular Genetics, 2010, Vol. 19, Review Issue 2 R176–R187 doi:10.1093/hmg/ddq366 Advance Access published on August 31, 2010

Phenotypic variability and genetic susceptibility to genomic disorders

Santhosh Girirajan and Evan E. Eichler*

Department of Genome Sciences, Howard Hughes Medical Institute, University of Washington School of Medicine, PO Box 355065, Foege S413C, 3720 15th Avenue NE, Seattle, WA 98195, USA

Genome-Wide Association Study of Multiplex Schizophrenia Pedigrees

Am J Psychiatry Levinson et al.; AiA:1-11

"Rare CNVs were observed in regions with strong previously documented association with schizophrenia, but with variable patterns of segregation. This should serve as a reminder that we still know relatively little about the distribution of these CNVs in the entire population (e.g., in individuals with no or only mild cognitive problems) or about the reasons for the emergence of schizophrenia in only a minority of carriers, so great caution is required in genetic counseling and prediagnosis."

Clinical Validity?

This is SO complex that the only solid way forward is with a "networking of science" model, i.e. online database with genotype and phenotype longitudinally tracked for thousands of volunteer families.



Lyon and Wang Genome Medicine 2012, 4:58 http://genomemedicine.com/content/4/7/58



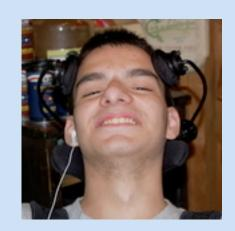
REVIEW

Identifying disease mutations in genomic medicine settings: current challenges and how to accelerate progress

Gholson J Lyon*12 and Kai Wang*23

PatientsLikeMe

strapples
Male, 21 years
Chicago, IL



About strapples

I am diagnosed with Rett syndrome. It is a true anomaly for a male to be Rett and survive as well as I have. I share more at my website. http://www.alinssite.info

See full biography

Interests

Advocacy

ALS Public Registry

Profile Activity 45,870 Views 49 Followers Forum Activity 155 posts 200 helpful marks

Member since: Nov 17, 2008 Last Login Sep 11, 2012

Other Conditions

ASD (Autism Spectrum Disorder) First symptom Aug 1991 Diagnosis Jul 2009

Cerebral Palsy First symptom Aug 1991 Diagnosis Dec 2009

Epilepsy First seizure May 2007 Diagnosis Dec 2009

Kyphoscoliosis First symptom Apr 2005 Diagnosis Sep 2006

NHS patient records to revolutionise medical research in Britain

Scientists to hunt for lifesaving information buried in cradle-to-grave data collected by GPs and hospitals

<u>lan Sample</u>, science correspondent <u>guardian.co.uk</u>, Tuesday 28 August 2012 14.06 EDT

For now, more effort should be placed on the following:

- Implementing Standards for a "clinical-grade" exome, and promoting the "networking of science" model.
- Focusing on rare, highly penetrant mutations running in families, with cascade carrier testing of even more relatives as needed.
- The genomic background is much more constant in families.
- The environmental background is sometimes more constant in families.
- This allows one to figure out penetrance of rare variants in these families, along with other issues, such as somatic mosaicism.



Alan Rope

John C. Carey
Chad D. Huff
W. Evan Johnson
Lynn B. Jorde
Barry Moore
Jeffrey J Swensen
Jinchuan Xing
Mark Yandell

Golden Helix
Gabe Rudy

Sage Bionetworks
Stephen Friend
Lara Mangravite

Acknowledgments



Reid Robison Edwin Nyambi



Kai Wang



Zhi Wei Lifeng Tian Hakon Hakonarson

our study families



Thomas ArnesenRune Evjenth
Johan R. Lillehaug



Jason O'Rawe Michael Schatz Giuseppe Narzisi



Tao Jiang Guangqing Sun Jun Wang