CROSS-ENTROPY IS ALL YOU NEED TO INVERT THE DATA GENERATING PROCESS

Patrik Reizinger*1, Alice Bizeul*2, Attila Juhos*1, Julia E. Vogt², Randall Balestriero⁴, Wieland Brendel¹, David Klindt⁵ {patrik.reizinger, attila.juhos, wieland.brendel}@tuebingen.mpg.de {alice.bizeul, julia.vogt}@inf.ethz.ch,rbalestr@brown.edu,klindt@cshl.edu

ABSTRACT

Supervised learning has become a cornerstone of modern machine learning, yet a comprehensive theory explaining its effectiveness remains elusive. Empirical phenomena, such as neural analogy-making and the linear representation hypothesis, suggest that supervised models can learn interpretable factors of variation in a linear fashion. Recent advances in self-supervised learning, particularly nonlinear Independent Component Analysis, have shown that these methods can recover latent structures by inverting the data generating process. We extend these identifiability results to parametric instance discrimination, then show how insights transfer to the ubiquitous setting of supervised learning with cross-entropy minimization. We prove that even in standard classification tasks, models learn representations of ground-truth factors of variation up to a linear transformation. We corroborate our theoretical contribution with a series of empirical studies. First, using simulated data matching our theoretical assumptions, we demonstrate successful disentanglement of latent factors. Second, we show that on DisLib, a widely-used disentanglement benchmark, simple classification tasks recover latent structures up to linear transformations. Finally, we reveal that models trained on ImageNet encode representations that permit linear decoding of proxy factors of variation. Together, our theoretical findings and experiments offer a compelling explanation for recent observations of linear representations, such as superposition in neural networks. This work takes a significant step toward a cohesive theory that accounts for the unreasonable effectiveness of supervised deep learning.

1 Introduction

Representation learning is a central task in machine learning, underpinning the success of extracting and encoding meaningful information from data (Bengio et al., 2013). Among the various paradigms, supervised learning—particularly classification tasks using cross-entropy minimization—has become the dominant method in deep learning (Krizhevsky et al., 2012). Despite its simplicity, this form of supervised learning has led to several intriguing and widely-observed phenomena, including: *neural analogy making* (Mikolov et al., 2013), where models seemingly map between related concepts; the *linear representation hypothesis* (Park et al., 2023), which posits that interpretable features can be linearly decoded from neural representations; recent work on *superposition* in neural networks (Elhage et al., 2022), showing evidence that interpretable features are linearly represented in neural activations (Templeton et al., 2024); and the success of *transfer learning* (Donahue et al., 2014), where a linear readout can be trained on top of learned representations to solve new tasks. These phenomena suggest that deep learning models encode various features in a manner that allows for linear decoding. Yet, a comprehensive theory that explains why these properties emerge in deep learning models has remained elusive (Arora et al., 2016; Park et al., 2023).

^{*}Joint first authorship; ¹Max Planck Institute for Intelligent Systems, Tübingen AI Center, ELLIS Institute, Tübingen, Germany; ²Department of Computer Science, ETH Zürich and ETH AI Center, ETH Zürich, Zürich, Switzerland; ⁴Department of Computer Science, Brown University, Rhode Island, USA; ⁵Cold Spring Harbor Laboratory, Cold Spring Harbor, New York, USA;

We address this gap by building on the theory of Independent Component Analysis (ICA), which studies the conditions under which latent variables in probabilistic models can be uniquely identified (Comon, 1994; Hyvarinen et al., 2001). Recently, ICA has been extended to nonlinear models (Hyvärinen et al., 2023), providing a theoretical foundation for recovering latent variables in a broad class of machine learning tasks (Hyvarinen & Morioka, 2016; Hyvarinen et al., 2019; Gresele et al., 2019; Khemakhem et al., 2020a; Klindt et al., 2021; Khemakhem et al., 2020b; Locatello et al., 2020; Morioka et al., 2021; Hälvä et al., 2021; Morioka & Hyvarinen, 2023). Most of these advances have focused on self-supervised learning (SSL) (Hyvarinen & Morioka, 2016; Hyvarinen et al., 2019; Zimmermann et al., 2021; von Kügelgen et al., 2021; Rusak et al., 2024), i.e., when neural networks are trained by solving a surrogate (classification) task to learn from unlabeled data. However, we seek to understand whether similar identifiability guarantees can explain under what conditions cross-entropy-based supervised learning, i.e., when the labels for the classification task are provided in the dataset, recovers interpretable and transferable representations.

Our journey starts with a recent development in SSL: nonlinear ICA has been shown to provide identifiability guarantees in contrastive learning, where models invert the data generating process (DGP) and recover latent variables up to linear transformations (Hyvarinen et al., 2019; Zimmermann et al., 2021). Building on this insight, we first extend nonlinear ICA to a simple form of SSL—i.e., parametric instance discrimination (PID) (Dosovitskiy et al., 2014)—through the DIET method (Ibrahim et al., 2024), which streamlines the auxiliary task into an instance-discrimination paradigm. We model the DGP in a new, cluster-centric way, and show that DIET's learned representation is linearly related to the ground-truth representation.

From this foundation, we take the crucial step of extending the theoretical framework to the more common paradigm of supervised learning. Specifically, we show that models can recover ground-truth latent variables up to a linear transformation even in standard classification tasks using the cross-entropy loss, which is the most prevalent setting in modern machine learning. By doing so, we aim to explain why deep learning, particularly supervised classification, is so effective in learning interpretable and transferable representations, offering a unifying framework to explain phenomena such as linear representations and neural analogy-making. Thus, our theoretical insights offer a potential explanation for the extraordinary success of supervised deep learning across a wide variety of tasks.

Our contributions are

- We propose a cluster-centric DGP to prove the linear identifiability of the parametric instance discrimination objective from (Ibrahim et al., 2024) (Thm. 1);
- We use our insight to extend the identifiability guarantee to standard cross-entropy-based supervised classification (Thm. 2);
- We provide a "genealogy" of cross-entropy-based classification methods to connect our identifiability results in instance discrimination and supervised classification to auxiliary-variable nonlinear Independent Component Analysis (ICA) (Hyvarinen et al., 2019) and self-supervised learning (SSL) (§ 3.4) (Zimmermann et al., 2021);
- We corroborate our findings in synthetic experiments matching our cluster-centric DGP, the DisLib disentanglement benchmark (Locatello et al., 2019), and real-world ImageNet-X data (Idrissi et al., 2022), showing that the cross-entropy loss, irrespective of the meaningfulness of labels, can lead to linear identifiability of the features (§ 4).

2 Background

Empirical evidence of a linear latent representation. The *linear representation hypothesis* (Park et al., 2023) has lately received a lot of attention. A weak version of this hypothesis could mean that there are directions in neural activation space that correspond to interpretable features. In the case of *neural analogy making*, Mikolov et al. (2013) showed that there exist directions in word embeddings that are interpretable and preserved across input pairs. As an example for encoder f, producing latent variables z, the direction z = f(man) - f(woman) seems to correspond to gender and can be added to other words such as $f(king) + z \approx f(queen)$. Several datasets, such as the Google Analogy Dataset (GA) (Mikolov, 2013) and BATS (Drozd et al., 2016), have been developed to evaluate neural analogy-making. These were, for instance, evaluated in (Dufter & Schütze, 2019). Theoretical explanations of linear representations have been proposed for word embeddings by Arora

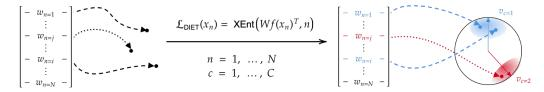


Figure 1: **DIET** (**Ibrahim et al., 2024**) **learns identifiable features**: given N samples and a d-dimensional latent representation, DIET learns a linear $(N \times d)$ -dimensional classification head W on top of a nonlinear encoder f through an instance discrimination objective (1). For unit-normalized $f(x_n)$, DIET maps samples and their augmentations close to the cluster vector v_c corresponding to the class—as if sampled from a von Mises-Fisher (vMF) distribution, centered around v_c . For duplicate samples, i.e., matching class labels, the corresponding rows of W will be the same, as shown for x_1 and x_i with $w_1 = w_i$

et al. (2016) and Allen & Hospedales (2019). Both approaches take a statistical learning theory perspective and focus on characterizing the pointwise mutual information. They do not consider cross-entropy-based classification; and, thus, do not make a connection to supervised classification, as we do in Thm. 2. Park et al. (2023) provide a framework to specify what exactly is meant by the linear representation hypothesis. They also provide a strong, causal hypothesis where finding that a feature is linearly represented does not imply that an intervention on that linear subspace will causally remove the feature from the model output. Engels et al. (2024) point out that some latent representations are not linear. This makes intuitive sense if we consider that some latent features, such as the pose of an object, have a non-Euclidean topology that will have to be embedded on a curved manifold in a linear subspace of the latent representation (Higgins et al., 2018; Pfau et al., 2020; Keurti et al., 2023). For instance, the quadrature pair of sines and cosines representing rotations in a 2D subspace in (Klindt et al., 2021, Fig. 15) depends on the object symmetries (Bouchacourt et al., 2021). Roeder et al. (2020) prove that different models trained with a discriminative objective converge to learning the same latent representation. Importantly, their claim is about the linear relationship between any two learned representations, and not the learned and the ground-truth one, as is usually the case in identifiability theory (Hyvarinen et al., 2001). They also show this empirically for pairs of models trained on different datasets. Their results are corroborated even with widely varying training factors by Moschella et al. (2023). These findings are also supported by recent large scale empirical studies in the converging representations of vision models (Chen & Bonner, 2023). This could also explain the recently proposed platonic representation hypothesis (Huh et al., 2024) about the convergence of representations, the improved disentanglement across model families (Du & Xiang, 2021), and the better identifiability of biological mechanisms (Genkin & Engel, 2020). However, these insights from the literature fail to connect the linearity of learned representations to the identifiability of the assumed ground-truth DGP—this is the gap our contribution aims to address.

Identifiable weakly-/self-supervised learning and ICA. Independent Component Analysis (ICA) theory studies the conditions under which latent variables in probabilistic models can be uniquely identified (Comon, 1994; Hyvarinen et al., 2001). *Identifiability* means that the learned representation, at the global optimum of the training loss, relates to the *ground-truth* representation (i.e., the ground-truth latent variables underlying the data) via a "simple" transformation, such as permutations or elementwise invertible transformations—this is different to investigations relating two instances of learned representations, such as in Roeder et al. (2020); Moschella et al. (2023); Zhang et al. (2023). Recently, ICA has been extended to nonlinear models (Hyvärinen et al., 2023), providing a theoretical foundation for recovering latent variables in a broad class of learning tasks (Hyvarinen & Morioka, 2016; Hyvarinen et al., 2019; Gresele et al., 2019; Khemakhem et al., 2020a; Klindt et al., 2021; Khemakhem et al., 2020b; Locatello et al., 2020; Morioka et al., 2021; Hälvä et al., 2021; Morioka & Hyvarinen, 2023). Most of these advances have focused on SSL, (Hyvarinen & Morioka, 2016; Hyvarinen et al., 2019; Zimmermann et al., 2021; von Kügelgen et al., 2021; Rusak et al., 2024).

3 Theory

This section presents our main theoretical contribution. We start with our motivation to understand self-supervised learning (SSL) with the help of the simplified DIET (Ibrahim et al., 2024) algorithmic pipeline. For this, we propose a cluster-centric data generating process (DGP) that can model semantic classes (§ 3.1). Then we state our main result in § 3.2 and discuss an intuition behind DIET's identifiability. We conclude by investigating how DIET fits into the vast literature of (identifiable) SSL and auxiliary-variable Independent Component Analysis (ICA) methods (§ 3.4). This leads to a significant result for supervised classification by proving its identifiability under the DIET DGP (§ 3.3). We provide the technical details for Generalized Contrastive Learning (GCL) (Hyvarinen et al., 2019) in Appx. B.1 and InfoNCE (Chen et al., 2020; Zimmermann et al., 2021) in Appx. B.3.

Motivation. Despite significant theoretical progress (Zimmermann et al., 2021; von Kügelgen et al., 2021; Rusak et al., 2024), it remains elusive why SSL methods work well in practice. Rusak et al. (2024) highlighted two remaining gaps between theory and practice: 1) practitioners often discard the encoder's last few layers (termed the projector) for better performance, despite identifiability guarantees not reflecting this fact; and 2) the data is presumably clustered, not reflected in the common assumption of a uniform marginal. Despite a similar terminology in auxiliary-variable nonlinear ICA algorithms, such as Time-Contrastive Learning (TCL) (Hyvarinen & Morioka, 2016) or GCL (Hyvarinen et al., 2019), it is unclear how such methods relate to SSL at large. Interestingly, the identifiability proofs for nonlinear ICA partition the model into a separate encoder and a regression function (Hyvarinen & Morioka, 2016; Hyvarinen et al., 2019) and prove identifiability for the latent variables after the encoder, but before the regression function. This aligns with the practice of discarding the projector in SSL (Bordes et al., 2023), though identifiability results do not reflect this fact (Zimmermann et al., 2021; von Kügelgen et al., 2021; Rusak et al., 2024). These observations served as our motivation to investigate

How can we extend the identifiability guarantees to more realistic self-supervised classification scenarios, and can we apply these insights to improve our understanding of supervised learning?

Results overview. We aim to advance our theoretical understanding of SSL, for this, we use the recently proposed DIET (Ibrahim et al., 2024) (detailed in § 3.1), which, beyond its simplicity, promises the strongest and most realistic results, based on similarities to GCL (Hyvarinen et al., 2019). Namely, DIET uses a separate encoder and classification head, and solves an auxiliary classification task akin to GCL—furthermore, its loss correlates with downstream performance, a non-obvious and welcome fact (Rusak et al., 2024). This provides the hope to resolve the two above points by modeling the cluster structure of the data and proving identifiability for the representation used for downstream tasks (Thm. 1). Subsequently, we leverage the insights from our identifiability theory and the DIET pipeline's similarity to *supervised* classification to show how the latter is a special case of DIET, where the sample indices correspond to the semantic class labels (Thm. 2).

3.1 SETUP

DIET (**Ibrahim et al., 2024**). DIET solves an instance classification problem, where each sample x in the training dataset of size N has a unique instance label i. Augmentations do not affect this label. We have a composite model $W \circ f$, where the backbone f produces d-dimensional representations, and a linear, bias-free classification head $W \in \mathbb{R}^{N \times d}$ maps these representations to a logit vector equal in size to the cardinality of the training dataset. If the parameter vector corresponding to logit i is denoted as w_i , then W effectively computes similarity scores (scalar products) between the w_i 's and embeddings f(x). DIET trains this architecture to predict the correct instance label using multinomial regression (with f, W and temperature β as learnable variables), i.e., it solves a parametric instance discrimination (PID) task (Dosovitskiy et al., 2014; Wu et al., 2018):

$$\mathcal{L}_{\text{PID}}(\boldsymbol{f}, \boldsymbol{W}, \beta) = \mathbb{E}_{(\boldsymbol{x}, i)} \left[-\ln \frac{e^{\beta \langle \boldsymbol{w}_i, \boldsymbol{f}(\boldsymbol{x}) \rangle}}{\sum_{j} e^{\beta \langle \boldsymbol{w}_j, \boldsymbol{f}(\boldsymbol{x}) \rangle}} \right]. \tag{1}$$

An important fact is that (1) is the cross-entropy loss with instance labels, which we will leverage to connect instance discrimination to supervised classification.

The proposed cluster-centric data generating process (DGP). To prove the identifiability of the latent variables, we need to formally define a latent variable model (LVM) for the data generating process (DGP). We take a cluster-centric approach, representing semantic classes by cluster vectors, similar to proxy-based metric learning (Kirchhof et al., 2022). Then, we model the samples of a class with a von Mises-Fisher (vMF) distribution (intuitively, this is an isotropic multivariate Normal distribution that is restricted to the unit hypershere), centered around the class's cluster vector. This conditional distribution jointly models intra-class sample selection and augmentations of samples, together called intra-class variances. In contrast to conventional SSL methods such as InfoNCE (Zimmermann et al., 2021), this conceptually separates global and local structure in the latent space: 1) the cluster-vectors describe the global structure of the latent space; and 2) the clustercentric conditional in (2) describes the local structure. This cluster-centric conditional embodies that data augmentations are selected such that they ought not to change the sample's semantic class. Our conditional does not mean that each sample pair transforms into each other via augmentations with high probability. It does mean that—since we assume a latent variable model (LVM) on the hypersphere; i.e., all semantic concepts (color, position, etc.) correspond to a continuous latent variable—the latent manifold is connected, or equivalently, that the augmentation graph is connected, which is an assumption used in (Wang et al., 2022; Balestriero & LeCun, 2022; HaoChen et al., 2022). We provide an overview of our assumptions, and defer additional details to Assums. 1C in Appx. A:

Assumptions 1 (DGP with vMF samples around cluster vectors. *Details omitted.*).

- (i) There is a finite set of semantic classes \mathscr{C} , represented by a set of unit-norm d-dimensional cluster-vectors $\{v_c|c\in\mathscr{C}\}\subseteq\mathbb{S}^{d-1}$. The system $\{v_c\}$ is sufficiently large and spread out.
- (ii) Any instance label i belongs to exactly one class c = C(i).
- (iii) The latent variable $z \in \mathbb{S}^{d-1}$ of our data sample with instance label i is drawn from a vMF distribution with concentration parameter/temperature α around the cluster vector \mathbf{v}_c of class $c = \mathcal{C}(i)$:

$$z \sim p(z|c) \propto e^{\alpha \langle v_c, z \rangle}$$
. (2)

(iv) Sample x is generated by passing latent variable z through an injective generator function: x = g(z).

3.2 MAIN RESULT: DIET IDENTIFIES BOTH LATENT VARIABLES AND CLUSTER VECTORS

Under Assums. 1, we prove the identifiability of both the latent representations z and the cluster vectors, v_c , in all four combinations of unit-normalized (i.e., when the latent space is the hypersphere, commonly used, e.g., in InfoNCE (Chen et al., 2020)); and non-normalized (as in the original DIET paper (Ibrahim et al., 2024)) learned embeddings, \tilde{z} , and weight vectors, w_i . We state a concise version of our result and defer the full treatment and the proof to Thm. 1C in Appx. A:

Theorem 1 (Identifiability of latent variables drawn from vMF around cluster vectors. *Details omitted.*). Let (f, W, β) globally minimize the DIET objective (1) under the following additional constraints:

- C3. the embeddings f(x) are unnormalized, while the w_i 's are unit-normalized. Then w_i identifies the cluster vector $v_{\mathcal{C}(i)}$ up to an orthogonal linear transformation \mathcal{O} : $w_i = \mathcal{O}v_{\mathcal{C}(i)}$, for any i. Furthermore, the inferred latent variables $\tilde{z} = f(x)$ identify the ground-truth latent variables z up to a scaled orthogonal transformation with the same \mathcal{O} : $z = \frac{\alpha}{\beta}\mathcal{O}\tilde{z}$.
- C4. neither the embeddings f(x) nor the w_i 's are unit-normalized. Then w_i identifies the cluster vectors v_c up to an affine linear transformation. Furthermore, the inferred latent variables \tilde{z} identify the ground-truth latent variables z up to a linear transformation.

In all cases, the weight vectors belonging to samples of the same class are equal, i.e., for any i, j, C(i) = C(j) implies $\mathbf{w}_i = \mathbf{w}_j$.

Intuition. DIET assigns a different (instance) label and a unique weight vector w_i to each training sample. The cross-entropy objective is optimized if the trained neural network can distinguish between the samples. Thus, the learned representation $\tilde{z} = f(x)$ should capture enough information to distinguish different samples, even from the same class. However, the weight vectors w_i 's cannot be sensitive to the intra-class sample variance or the sample's instance label i (because the conditional

distribution over latent variables is identical for all samples of the same class). This leads to the weight vectors taking the values of the cluster vectors. As cluster vectors only capture some statistics of the conditional (1), feature recovery is more fine-grained than cluster identifiability. The interaction between the two is dictated by the cross-entropy loss, which is minimized if the representation \tilde{z} is most similar to its own assigned weight vector w_i . Fig. 1 provides a visualization conveying the intuition behind Thm. 1.

3.3 SUPERVISED CLASSIFICATION

In this section we relate our cluster-centric DGP to *supervised* classification. To see how supervised machine learning is a special case of self-supervised approaches, consider that the sample index (i.e., the target of the cross-entropy loss) can be defined *arbitrarily* (as long as Assums. 1 are still satisfied). This means that many labelings are possible, including the one used for supervised classification. This, *in hindsight* obvious insight has important consequences: it can explain the success of supervised cross-entropy-based classification. Namely, supervised learning performs non-linear ICA. We demonstrate this in §§ 3.4 and 4.3.

Theorem 2 (Identifiability of latent variables drawn from a vMF around class vectors). Let Assums. 1 hold, and suppose that a continuous encoder $\mathbf{f}: \mathbb{R}^D \to \mathbb{R}^d$, a linear classifier \mathbf{W} with rows $\{\mathbf{w}_c^\top \mid c \in \mathcal{C}\}$, and $\beta > 0$ globally minimize the cross-entropy objective:

$$\mathcal{L}_{\text{supervised}}(\boldsymbol{f}, \boldsymbol{W}, \beta) = \mathbb{E}_{(\boldsymbol{x}, C)} \left[-\ln \frac{e^{\beta \langle \boldsymbol{w}_C, \boldsymbol{f}(\boldsymbol{x}) \rangle}}{\sum_{c' \in \mathscr{C}} e^{\beta \langle \boldsymbol{w}_{c'}, \boldsymbol{f}(\boldsymbol{x}) \rangle}} \right].$$

Then, the composition $h = f \circ g$ is a linear map from \mathbb{S}^{d-1} to \mathbb{R}^d .

Intuition: In the context of DIET, the cross-entropy objective encourages the learned representations to align with the cluster vectors corresponding to each class. The identifiability of the latent variables is ensured by the fact that the cluster structure reflects the underlying data distribution, modeled as a vMF distribution. This leads to a representation that captures the latent structure up to an orthogonal transformation. *Given the same underlying structure as in DIET, supervised learning can be viewed as a special case of instance discrimination, where the instance labels are replaced by class labels.* The cross-entropy objective, when applied to classification tasks, similarly encourages representations to align with class vectors. As a result, the latent variables are recovered up to a linear transformation, providing a theoretical explanation for the success of supervised classification in learning linearly decodable representations.

3.4 THE GENEALOGY OF IDENTIFIABLE CLASSIFICATION WITH CROSS-ENTROPY

Our main result in Thm. 1, and its corollary for supervised classification (Thm. 2) suggest the following surprising conclusion to invert the DGP:

Solving an (almost) arbitrary classification task by optimizing the cross-entropy objective is sufficient to invert the DGP and identify the ground-truth representation up to a linear transformation.

To show how solving a cross-entropy-based classification task is a key component to invert the DGP and to achieve linear identifiability, we provide a unified treatment of auxiliary-variable ICA (i.e., weakly supervised or self-supervised classification) and supervised classification methods. We call this a *genealogy* to allude to the fact that these methods can be seen as special cases, descending from each other (cf. Fig. 2 and Tab. 1 for an overview, and Appx. B for details).

From GCL to TCL (Fig. 2a: arbitrary scalar labels and exponential family latent variables). The most general framework we consider is Generalized Contrastive Learning (GCL) (Hyvarinen et al., 2019), i.e., auxiliary-variable nonlinear ICA. GCL works with conditionally independent latent variables in Euclidean space given (possibly vector-valued) auxiliary information \mathbf{u} . It aims to classify different values of \mathbf{u} by distinguishing (x, \mathbf{u}) from (x, \mathbf{u}^*) , where \mathbf{u}^* is an arbitrary value of the auxiliary variable. At the Bayes optimum of the cross-entropy loss, GCL provides identifiability of the latent variables after the encoder f, but before the classifier head W, up to elementwise invertible transformations. When the latent variables are distributed according to an exponential

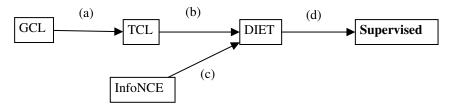


Figure 2: **The simplified genealogy of cross-entropy-based classification methods** (cf. Tab. 1 for details): The labeled arrows express how to go from general to special methods. (a) The most general auxiliary-variable ICA framework, Generalized Contrastive Learning (GCL) (Hyvarinen et al., 2019), yields Time-Contrastive Learning (TCL) (Hyvarinen & Morioka, 2016) as the special case when the latent conditional is assumed to come from an exponential family (of order one) with a scalar auxiliary variable; (b) TCL relates to non-unit-normalized DIET by further restricting the latent conditional to a vMF distribution; (c) if the neural network used in InfoNCE is partitioned into a linear classifier head and a backbone, the marginal is assumed to be a vMF instead of uniform, we get the unit-normalized version of DIET; (d) if the labeling function in DIET is assumed to assign the semantic class labels to the samples, we get classic supervised training

Property	GCL	TCL	InfoNCE	DIET	Supervised
Latent space Network	\mathbb{R}^d $oldsymbol{W} \circ oldsymbol{f}$	$egin{array}{c} \mathbb{R}^d \ oldsymbol{W} \circ oldsymbol{f} \end{array}$	\mathcal{S}^{d-1}	$egin{aligned} \mathbb{R}^d/\mathcal{S}^{d-1} \ oldsymbol{W} \circ oldsymbol{f} \end{aligned}$	$egin{aligned} \mathbb{R}^d \ oldsymbol{W} \circ oldsymbol{f} \end{aligned}$
Aux.info Conditional	u ⊥u	t ExpFam	i vMF	i vMF	c vMF
Marginal	N/A	N/A	uniform	uniform	uniform

Table 1: Comparison of the components of different cross-entropy-based classification methods: ${\bf u}$ denotes a (possibly) vector-valued auxiliary variable, t is the scalar time step, i the sample index, and c the semantic class; ExpFam stands for exponential family, $\bot^{\bf u}$ for conditionally independent sources given the auxiliary variable, ${\bf W}$ is the classifier head, ${\bf f}$ the encoder, whereas N/A stands for no assumption

family distribution and the auxiliary variable is a scalar (e.g., time), then we get the more specialized method, named Time-Contrastive Learning (TCL) (Hyvarinen & Morioka, 2016). If the order of the exponential family is one, identifiability holds only up to a linear transformation, otherwise, up to elementwise invertible transformations.

From TCL to DIET (Fig. 2b: sample index as u and vMF latent variables). Using our cluster-centric DGP (Assums. 1), and assuming an even more special latent distribution (i.e., a vMF), we get the identifiability guarantee for DIET, i.e., our main result in Thm. 1. The auxiliary variable is a scalar for our result, too; however, instead of time, it is the (arbitrary) sample index.

From InfoNCE to DIET (Fig. 2c: a compositional model $W \circ f$ and unit-normalized latent variables). Importantly, our main result also encompasses unit-normalized representations, the conventional choice in (identifiable) SSL methods such as InfoNCE (cf. Appx. B.3 for details on InfoNCE)—this is why we illustrate both InfoNCE and TCL as being the "parents" of DIET in Fig. 2. Thus, Thm. 1 is more general in terms of latent spaces than nonlinear ICA, and it proves identifiability for the latent variables that are used post-training, as opposed to the proofs for InfoNCE in (Zimmermann et al., 2021; Rusak et al., 2024), where practitioners discard the last few layers.

From DIET to supervised classification (Fig. 2d: semantic class labels). When the labeling function assigns the semantic class labels, and not arbitrary indices, then our identifiability result still holds, yielding the case of supervised learning (Thm. 2).

					normalized w_i		unnormalized w_i			
							$MAE_{o}(\downarrow)$		$R_{\rm a}^2(\uparrow)$	
N	d	$ \mathscr{C} $	$p(\boldsymbol{z} \boldsymbol{v}_c)$	M.	$ ilde{z} ightarrow z$	$oldsymbol{w}_i ightarrow oldsymbol{v}_c$	$ ilde{z} ightarrow z$	$m{w}_i ightarrow m{v}_c$	$ ilde{z} ightarrow z$	$oldsymbol{w}_i ightarrow oldsymbol{v}_c$
10^{3}	5	100	$vMF(\kappa = 10)$	√	98.6±0.01	$99.9_{\pm 0.00}$	0.01±0.00	0.00±0.00	99.0±0.00	$99.9{\scriptstyle\pm0.00}$
10^{5}	5	100	$vMF(\kappa = 10)$	\checkmark	$98.2 \scriptstyle{\pm 0.01}$	$99.5{\scriptstyle\pm0.00}$	$0.00{\scriptstyle \pm 0.00}$	0.00±0.00	$99.7 \scriptstyle{\pm 0.00}$	$99.8{\scriptstyle\pm0.00}$
10^{3}	5	100	$vMF(\kappa = 10)$	√	$98.6 \scriptstyle{\pm 0.01}$	$99.9{\scriptstyle\pm0.00}$	0.01±0.00	0.00±0.00	$99.0{\scriptstyle \pm 0.00}$	$99.9{\scriptstyle\pm0.00}$
10^{3}	10	100	$vMF(\kappa = 10)$	\checkmark	$92.5{\scriptstyle\pm0.01}$	$99.6 \scriptstyle{\pm 0.00}$	0.01 ± 0.00	$0.00_{\pm 0.00}$	$93.0{\scriptstyle \pm 0.03}$	99.6 ± 0.00
10^{3}	20	100	$vMF(\kappa = 10)$	\checkmark	$70.8 \scriptstyle{\pm 0.02}$	$97.1 \scriptstyle{\pm 0.01}$	$0.03 \scriptstyle{\pm 0.00}$	0.00±0.00	$81.9{\scriptstyle \pm 0.01}$	$99.7 \scriptstyle{\pm 0.00}$
10^{3}	5	10	$vMF(\kappa = 10)$	√	$88.6 \scriptstyle{\pm 0.05}$	$85.7{\scriptstyle\pm0.15}$	0.02 ± 0.00	0.00±0.00	$90.0{\scriptstyle \pm 0.05}$	$99.0{\scriptstyle \pm 0.03}$
10^{3}	5	100	$vMF(\kappa = 10)$	\checkmark	$98.6 \scriptstyle{\pm 0.01}$	$99.9{\scriptstyle\pm0.01}$	0.01 $_{\pm0.00}$	$0.00_{\pm 0.00}$	$99.0{\scriptstyle \pm 0.00}$	$99.9{\scriptstyle\pm0.00}$
10^{3}	5	1000	$vMF(\kappa = 10)$	\checkmark	$99.3{\scriptstyle\pm0.00}$	$99.9{\scriptstyle\pm0.00}$	$0.00 \scriptstyle{\pm 0.00}$	0.00±0.00	$99.2{\scriptstyle\pm0.00}$	$99.9{\scriptstyle\pm0.00}$
10^{3}	5	100	$vMF(\kappa = 5)$	√	98.6±0.01	$99.9{\scriptstyle\pm0.01}$	0.01±0.00	0.00±0.00	$99.0{\scriptstyle \pm 0.00}$	$99.8{\scriptstyle\pm0.00}$
10^{3}	5	100	$vMF(\kappa = 10)$	\checkmark	99.0 ± 0.00	$99.9{\scriptstyle\pm0.00}$	0.00 ± 0.00	$0.00_{\pm 0.00}$	$99.1 \scriptstyle{\pm 0.00}$	$99.9{\scriptstyle\pm0.00}$
10^{3}	5	100	$vMF(\kappa = 50)$	\checkmark	$45.0 \scriptstyle{\pm 0.06}$	$49.7{\scriptstyle\pm0.06}$	$0.30 \scriptstyle{\pm 0.00}$	0.00±0.00	$72.5{\scriptstyle \pm 0.03}$	$75.5{\scriptstyle \pm 0.00}$
10^{3}	5	100	$vMF(\kappa = 10)$	√	$98.6 \scriptstyle{\pm 0.01}$	$99.9{\scriptstyle\pm0.01}$	$0.01_{\pm 0.00}$	0.00±0.00	$99.0{\scriptstyle \pm 0.00}$	$99.9{\scriptstyle\pm0.00}$
10^{3}	5	100	Laplace $(b=1.0)$	X	85.2 ± 0.01	$99.7 \scriptstyle{\pm 0.01}$	0.01 ± 0.00	$0.00_{\pm 0.00}$	$85.4 \scriptstyle{\pm 0.00}$	$99.5{\scriptstyle\pm0.00}$
10^{3}	5	100	Normal ($\sigma^2 = 1.0$)	X	$98.7 \scriptstyle{\pm 0.00}$	$99.8 \scriptstyle{\pm 0.00}$	0.01 $_{\pm 0.00}$	0.00±0.00	98.6 ± 0.00	$99.6{\scriptstyle \pm 0.00}$

Table 2: Identifiability of parametric instance discrimination (PID) in numerical simulations: Mean \pm standard deviation across 5 random seeds. Settings that match and violate our theoretical assumptions are denoted as \checkmark and \checkmark , respectively. We report the R^2 score for linear maps $\tilde{z} \to z$ and $w_i \to v_c$ with normalized (subscript o) and not normalized (subscript a) w_i . For normalized w_i , we verify that the $\tilde{z} \to z$ maps are orthogonal by reporting the Mean Absolute Error (MAE) between their singular values and those of an orthogonal transformation.

d	$ \mathscr{C} $	$p(oldsymbol{z} oldsymbol{v}_c)$	M.	$R^2 \colon \tilde{\boldsymbol{z}} \! \to \! \boldsymbol{z}$
5 10 20	100 100 100	$\begin{aligned} \text{vMF}(\kappa = 10) \\ \text{vMF}(\kappa = 10) \\ \text{vMF}(\kappa = 10) \end{aligned}$	√ √ √	$99.8 \scriptstyle{\pm 0.00} \\ 97.2 \scriptstyle{\pm 0.01} \\ 82.1 \scriptstyle{\pm 0.02}$
5 5 5	$10 \\ 100 \\ 1000 \\ 10000$	$\begin{array}{l} \text{vMF}(\kappa \!=\! 10) \\ \text{vMF}(\kappa \!=\! 10) \\ \text{vMF}(\kappa \!=\! 10) \\ \text{vMF}(\kappa \!=\! 10) \end{array}$	√ √ √	$\begin{array}{c} 97.5 \scriptstyle{\pm 0.03} \\ 99.8 \scriptstyle{\pm 0.00} \\ 99.8 \scriptstyle{\pm 0.00} \\ 99.8 \scriptstyle{\pm 0.00} \end{array}$
5 5 5	100 100 100	$\begin{array}{c} \text{vMF}(\kappa \!=\! 5) \\ \text{vMF}(\kappa \!=\! 10) \\ \text{vMF}(\kappa \!=\! 50) \end{array}$	✓ ✓ ✓	$\begin{array}{c} 99.7 \scriptstyle{\pm 0.00} \\ 99.7 \scriptstyle{\pm 0.00} \\ 65.5 \scriptstyle{\pm 0.09} \end{array}$
5 5 5	100 100 100	vMF($\kappa = 10$) Laplace ($b = 1.0$) Normal ($\sigma^2 = 1.0$)	√ Х Х	$\begin{array}{c} 99.8_{\pm 0.00} \\ 85.4_{\pm 0.01} \\ 99.6_{\pm 0.00} \end{array}$

Table 3: Identifiability of supervised learning in numerical simulations: Mean \pm standard deviation across 5 random seeds. Settings that match and violate our theoretical assumptions are denoted as \checkmark and \nearrow , respectively. We report the R^2 score for linear mappings $\tilde{z} \rightarrow z$, and not normalized w_i . We used $N=10^3$ samples

4 EMPIRICAL RESULTS

In § 4.1, we empirically verify the claims made in Thm. 1 and Thm. 2 in the synthetic setting. We generate data samples according to Assums. 1: ground-truth latent variables are sampled around cluster centroids v_c following a vMF distribution. Data augmentations, which share the same instance label i, are sampled from the same vMF distribution around v_c . In § 4.2, we describe our results on the DisLib disentanglement benchmark (Locatello et al., 2019), and § 4.3 includes our experiments on ImageNet-X (Idrissi et al., 2022).

4.1 SYNTHETIC DATA

Setup. We consider N latent samples of dimensionality d generated from the conditional vMF $z \sim p(z|v_c)$, sampled around a set of $|\mathscr{C}|$ class vectors v_c , which are uniformly distributed across the unit hyper-sphere \mathcal{S}^{d-1} . We use an invertible multi-layer perceptron (MLP) to map ground-truth latent variables to data samples. We train a classification head $W = [w_i^\top]_{i=1}^N$ and an MLP encoder that maps samples to representations $\tilde{z} \in \mathbb{R}^d$ using the DIET objective (1). While to verify Thm. 1 case C4., we do not normalize W, we do unit-normalize the weight vectors to validate Thm. 1 case C3. We verify our theoretical claims by measuring the predictability of the ground-truth z from \tilde{z} and v_c from w_i using the R^2 score on a held-out dataset (Wright, 1921). For identifiability up to orthogonal linear transformations, we train linear mappings with no intercept, assess the R^2 score and verify that the singular values of this transformation converge to 1, while for identifiability up to affine linear transformations, we simply assess the R^2 of a linear predictor with intercept.

Results for DIET. In Tab. 2, we report the R^2 scores for the recovery of the cluster vectors v_c from W's rows and of the ground-truth latent variables z from the learned latent variables \tilde{z} . For DIET's PID task, we also consider cases with row-normalized W. We observe scores close to 100% ($\geq 98\%$), even with many clusters ($\geq 10^3$) and samples ($\sim 10^5$). High latent dimensionality (> 10) does impact the recovery of ground-truth latent variables—such scalability problems are a common artifact in SSL (Zimmermann et al., 2021; Rusak et al., 2024). For a higher concentration of samples around v_c (i.e., $\kappa = 50$) as well as a lower number of clusters (i.e., $|\mathscr{C}| = 10$), the R^2 score decreases, which is also a common phenomenon, and is possibly explained by too strong augmentation overlap (Wang et al., 2022; Rusak et al., 2024). For a low number of clusters, high κ and a fixed number of training samples, the concentration of samples in regions surrounding centroids, v_c , increases, a setting, referred to as "overly overlapping augmentations", known to be suboptimal and leading to a drop in downstream performance (Wang et al., 2022). Our results also suggest that even under model misspecification (last two rows in Tab. 2 with non-vMF distributions), identifiability still holds. For unit-normalized Wrows, the MAE is lower, confirming the orthogonality of the map $w_i \rightarrow v_c$. We provide an additional ablation study for the concentration of v_c across the unit hyper-sphere in Appx. C.

Results for Supervised Classification. In Tab. 3, where the semantic class labels were used instead of the sample index, we only report the R^2 score for the recovery of the ground-truth latent variables z from the learned latent variables \tilde{z} . Interestingly, in all but one setting, we observe higher R^2 from representations learned with class labels rather than instance indices. This suggests that even a coarser classification task may suffice to learn linearly identifiable representations of the underlying latent variables.

4.2 DISLIB

Setup. Next, we evaluate our methods on the DisLib disentanglement benchmark (Locatello et al., 2019), which provides a controlled setting for testing disentanglement and latent variable recovery. It includes the vision datasets dSprites, Shapes 3D, MPI 3D, Cars 3D, and smallNORB. We train both a three-layer MLP with 512 latent dimensions and BatchNorm (which helped with trainability) and a CNN (ResNet18) also with 512 latent dimensions. We only consider latent variables with Euclidean topology, as non-Euclidean, e.g., periodic latent variables such as orientation, are problematic to learn and are potentially mapped to a nonlinear manifold (Higgins et al., 2018; Pfau et al., 2020; Keurti et al., 2023; Engels et al., 2024). We evaluate the recovery of latent variables by computing the Pearson correlation between ground-truth and predicted factors.

Results. The models trained using cross-entropy were able to recover latent variables such as object position, scale, and orientation with high accuracy. As shown in Tab. 4, the Pearson correlation is generally highest when predicting the latent variables from the CNN's representation. In few cases, such as the position in dSprites, this can be done with fairly high accuracy even on the input data. Nevertheless, in all settings, we see that the nonlinear function estimated by the model is necessary to linearly identify the correct latent variables.

Model	Latent	\boldsymbol{x}	$oldsymbol{f}_{ ext{MLP}}(oldsymbol{x})$	$oldsymbol{f}_{ ext{CNN}}(oldsymbol{x})$
dSprites	category	0.26 ± 0.00	$0.94_{\pm 0.01}$	1.00±0.00
dSprites	scale	$0.62 \scriptstyle{\pm 0.00}$	$0.98 \scriptstyle{\pm 0.00}$	$0.92 \scriptstyle{\pm 0.05}$
dSprites	posX	$0.92 \scriptstyle{\pm 0.00}$	$0.97 \scriptstyle{\pm 0.00}$	$0.99 \scriptstyle{\pm 0.00}$
dSprites	posY	$0.92 \scriptstyle{\pm 0.00}$	$0.97 \scriptstyle{\pm 0.00}$	0.99 ± 0.00
Shapes 3D	category	0.42 ± 0.00	$1.00_{\pm 0.00}$	1.00±0.00
Shapes 3D	objSize	0.21 ± 0.00	$0.89 \scriptstyle{\pm 0.01}$	$0.99 \scriptstyle{\pm 0.00}$
Shapes 3D	objAzimuth	$0.04 \scriptstyle{\pm 0.00}$	$0.85 \scriptstyle{\pm 0.02}$	0.93±0.01
MPI 3D	category	$0.03_{\pm 0.00}$	$0.71_{\pm 0.01}$	0.97 \pm 0.00
MPI 3D	posX	0.28 ± 0.00	0.76 ± 0.01	$\boldsymbol{0.90} \scriptstyle{\pm 0.01}$
MPI 3D	posY	$0.46 \scriptstyle{\pm 0.00}$	$0.76 \scriptstyle{\pm 0.01}$	$0.84_{\pm 0.01}$
MPI 3D real	category	$0.19_{\pm 0.00}$	$0.88_{\pm 0.01}$	$0.98_{\pm 0.00}$
MPI 3D real	posX	$0.14 \scriptstyle{\pm 0.00}$	$0.74 \scriptstyle{\pm 0.01}$	$\boldsymbol{0.83} \scriptstyle{\pm 0.01}$
MPI 3D real	posY	$0.44{\scriptstyle \pm 0.00}$	0.54 ± 0.01	$0.71 \scriptstyle{\pm 0.02}$
Cars 3D	category	0.05 ± 0.00	$0.63_{\pm 0.11}$	$0.77 \scriptstyle{\pm 0.02}$
Cars 3D	elevation	$0.15{\scriptstyle \pm 0.00}$	$0.87 \scriptstyle{\pm 0.03}$	$0.78 \scriptstyle{\pm 0.02}$
smallNORB	category	0.22 ± 0.00	$0.94_{\pm 0.01}$	1.00±0.00
smallNORB	elevation	$0.15{\scriptstyle \pm 0.00}$	0.83±0.01	$0.79_{\pm 0.01}$

Table 4: **Identifiability in DisLib datasets (Locatello et al., 2019):** We train different models to predict the categorical variable in each setting: (x): as a baseline, from the inputs; $(f_{\text{MLP}}(x))$: from a three-layer MLP; and $(f_{\text{CNN}}(x))$: from a CNN (ResNet18). All continuous latent variables can be decoded from the learned representations, corroborated by the Pearson correlation—reported with mean \pm standard deviation across 3 random seeds. Including the category is informative to see how well the underlying training classification training task was solved.

4.3 REAL DATA: IMAGENET-X

Setup. Finally, we test the generalizability of our theoretical insights on real-world data using ImageNet-X (Idrissi et al., 2022). The latent variables are proxies, defined by human annotators (Idrissi et al., 2022). We evaluate how well linear decoders can predict latent variables from pretrained model representations. We use two architectures, a ResNet50 and a Vit-b-16 both trained on standard supervised classification using a cross-entropy loss on the full ImageNet dataset (Deng et al., 2009). We report the accuracy, correlation, and f1 score (the classes are significantly imbalanced). We plot each of these metrics against the performance of a random baseline consisting of shuffled labels.

Results. Fig. 3 shows that even on complex, high-dimensional data, representations learned via supervised learning allow for linear decoding of latent variables above chance performance. With the caveat that the latent variables are likely not the true latent variables of the data generating process, still, the linear identifiability results on these proxy latent variables support our theoretical results.

5 DISCUSSION

Limitations. One limitation of our work is that we mainly focus on synthetic and controlled datasets. While the results on ImageNet-X (Idrissi et al., 2022) are promising, further experiments on other large-scale datasets would support the generality of our findings. However, this would require the availability of such datasets with full latent variable annotations. Although our cluster-centric modeling of the data generating process allows capturing the inherent structure of the data, our assumption about the latent variables' geometric properties (such as being drawn from a vMF distribution), may not hold in all real-world settings. The assumption that a data sample and its augmented version are conditionally independent given their semantic class could be relaxed in future work, since it may be misaligned with realistic scenarios (Wang et al., 2022). Our experimental results also suggest that our assumptions can be relaxed, as linear identifiability seems to hold even when some of the assumptions are violated (cf. Tabs. 3 and 5).

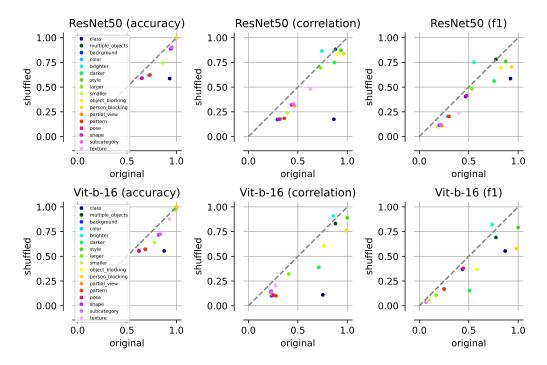


Figure 3: Approximate identifiability on ImageNet-X against a random (shuffled) baseline: Using ImageNet-X (Idrissi et al., 2022), we test how well linear decoders are able to predict each latent from the second-to-last layer of different models, i.e., when the classification head is discarded. We train a linear classifier on the second-to-last layer's features, and plot the accuracy, correlation, and f1 score of predicting different (color-coded) latent variables. The x-axis shows the original model against a shuffled (random) baseline on the y-axis. A single shuffled comparison was used since the shuffled scores were nearly indistinguishable across seeds. Points below the dashed identity line indicate that the learned representation captures the true latent variables at above chance performance. (Top): ResNet50; (Bottom): Vit-b-16.

Implications for Deep Learning. Our results indicate that deep learning models trained using cross-entropy naturally recover the underlying latent variables up to linear transformations. As our identifiability proof for parametric instance discrimination illustrates with DIET, this statement also holds when the classification task is standard supervised learning. Our analysis on the key role of cross-entropy-based classification provides a theoretical foundation for phenomena such as neural analogy-making, transfer learning, and linear decoding of features.

Conclusion. We extend the identifiability results of the auxiliary-variable nonlinear Independent Component Analysis (ICA) literature to parametric instance discrimination with a cluster-centric data generating process. Our modeling choice can capture the clustered structure of the data, accommodates non-normalized (as in ICA) and unit-normalized (as in InfoNCE) representations (Thm. 1). Furthermore, our identifiability result holds for the latent representation used post-training, i.e., for the latent variables before the classification head. Our results offer new insights into the success of deep learning, particularly in supervised classification tasks, which we show is a special case of the DIET parametric instance discrimination algorithm, where the instance labels equal the semantic class labels (Thm. 2). By linking self-supervised learning—via nonlinear ICA and DIET—to supervised classification, we provide a theoretical framework that explains why simple classification tasks recover interpretable and transferable representations.

Future Work. Future research could extend these insights by exploring the connections between nonlinear ICA and other forms of supervised learning, as well as testing the scalability of our theoretical results to larger models and datasets. To assess the predictions of our theory beyond proxy

labels (Idrissi et al., 2022), we also need real world image datasets with full specification of the latent variables, e.g., in rendered scenes.

ACKNOWLEDGMENTS

The authors thank the International Max Planck Research School for Intelligent Systems (IMPRS-IS) for supporting Patrik Reizinger and Attila Juhos. Patrik Reizinger acknowledges his membership in the European Laboratory for Learning and Intelligent Systems (ELLIS) PhD program. This work was supported by the German Federal Ministry of Education and Research (BMBF): Tübingen AI Center, FKZ: 01IS18039A. Wieland Brendel acknowledges financial support via an Emmy Noether Grant funded by the German Research Foundation (DFG) under grant no. BR 6382/1-1 and via the Open Philantropy Foundation funded by the Good Ventures Foundation. Wieland Brendel is a member of the Machine Learning Cluster of Excellence, EXC number 2064/1 – Project number 390727645. This research utilized compute resources at the Tübingen Machine Learning Cloud, DFG FKZ INST 37/1057-1 FUGG. Alice Bizeul's work is supported by an ETH AI Center Doctoral fellowship.

REFERENCES

- Carl Allen and Timothy Hospedales. Analogies explained: Towards understanding word embeddings. In *International Conference on Machine Learning*, pp. 223–231. PMLR, 2019. 3
- Sanjeev Arora, Yuanzhi Li, Yingyu Liang, Tengyu Ma, and Andrej Risteski. A Latent Variable Model Approach to PMI-based Word Embeddings. *Transactions of the Association for Computational Linguistics*, 4:385–399, December 2016. ISSN 2307-387X. doi: 10.1162/tacl_a_00106. URL https://direct.mit.edu/tacl/article/43373. 1, 2
- Randall Balestriero and Yann LeCun. Contrastive and Non-Contrastive Self-Supervised Learning Recover Global and Local Spectral Embedding Methods, June 2022. URL http://arxiv.org/abs/2205.11508. arXiv:2205.11508 [cs, math, stat]. 5
- Yoshua Bengio, Aaron Courville, and Pascal Vincent. Representation learning: A review and new perspectives. *IEEE transactions on pattern analysis and machine intelligence*, 35(8):1798–1828, 2013. 1
- Florian Bordes, Randall Balestriero, Quentin Garrido, Adrien Bardes, and Pascal Vincent. Guillotine Regularization: Why removing layers is needed to improve generalization in Self-Supervised Learning. *Transactions on Machine Learning Research*, May 2023. ISSN 2835-8856. URL https://openreview.net/forum?id=ZgXfXSz51n&s=09.4
- Diane Bouchacourt, Mark Ibrahim, and Stéphane Deny. Addressing the topological defects of disentanglement via distributed operators. *arXiv* preprint arXiv:2102.05623, 2021. 3
- Ting Chen, Simon Kornblith, Mohammad Norouzi, and Geoffrey Hinton. A Simple Framework for Contrastive Learning of Visual Representations. *arXiv:2002.05709 [cs, stat]*, June 2020. URL http://arxiv.org/abs/2002.05709. arXiv: 2002.05709. 4, 5
- Zirui Chen and Michael Bonner. Canonical dimensions of neural visual representation. *Journal of Vision*, 23(9):4937–4937, 2023. 3
- Pierre Comon. Independent component analysis, a new concept? *Signal processing*, 36(3):287–314, 1994. 2, 3
- Jia Deng, Wei Dong, Richard Socher, Li-Jia Li, Kai Li, and Li Fei-Fei. Imagenet: A large-scale hierarchical image database. In 2009 IEEE conference on computer vision and pattern recognition, pp. 248–255. Ieee, 2009. 10
- Jeff Donahue, Yangqing Jia, Oriol Vinyals, Judy Hoffman, Ning Zhang, Eric Tzeng, and Trevor Darrell. Decaf: A deep convolutional activation feature for generic visual recognition. In *International conference on machine learning*, pp. 647–655. PMLR, 2014. 1
- Alexey Dosovitskiy, Jost Tobias Springenberg, Martin Riedmiller, and Thomas Brox. Discriminative unsupervised feature learning with convolutional neural networks. *Advances in neural information processing systems*, 27, 2014. 2, 4

- Aleksandr Drozd, Anna Gladkova, and Satoshi Matsuoka. Word embeddings, analogies, and machine learning: Beyond king-man+ woman= queen. In *Proceedings of coling 2016, the 26th international conference on computational linguistics: Technical papers*, pp. 3519–3530, 2016. 2
- Kang Du and Yu Xiang. Causal Inference from Slowly Varying Nonstationary Processes. arXiv:2012.13025 [cs, math, stat], September 2021. URL http://arxiv.org/abs/2012.13025. arXiv: 2012.13025. 3
- Philipp Dufter and Hinrich Schütze. Analytical methods for interpretable ultradense word embeddings. arXiv preprint arXiv:1904.08654, 2019. 2
- Nelson Elhage, Tristan Hume, Catherine Olsson, Nicholas Schiefer, Tom Henighan, Shauna Kravec, Zac Hatfield-Dodds, Robert Lasenby, Dawn Drain, Carol Chen, Roger Grosse, Sam McCandlish, Jared Kaplan, Dario Amodei, Martin Wattenberg, and Christopher Olah. Toy Models of Superposition, September 2022. URL http://arxiv.org/abs/2209.10652. arXiv:2209.10652 [cs]. 1
- Joshua Engels, Isaac Liao, Eric J Michaud, Wes Gurnee, and Max Tegmark. Not all language model features are linear. *arXiv preprint arXiv:2405.14860*, 2024. 3, 9
- Mikhail Genkin and Tatiana A Engel. Moving beyond generalization to accurate interpretation of flexible models. *Nature machine intelligence*, 2(11):674–683, 2020. 3
- Luigi Gresele, Paul K. Rubenstein, Arash Mehrjou, Francesco Locatello, and Bernhard Schölkopf. The Incomplete Rosetta Stone Problem: Identifiability Results for Multi-View Nonlinear ICA. arXiv:1905.06642 [cs, stat], August 2019. URL http://arxiv.org/abs/1905.06642. arXiv: 1905.06642. 2, 3
- Jeff Z. HaoChen, Colin Wei, Ananya Kumar, and Tengyu Ma. Beyond Separability: Analyzing the Linear Transferability of Contrastive Representations to Related Subpopulations, May 2022. URL http://arxiv.org/abs/2204.02683.arXiv:2204.02683 [cs]. 5
- Irina Higgins, David Amos, David Pfau, Sebastien Racaniere, Loic Matthey, Danilo Rezende, and Alexander Lerchner. Towards a Definition of Disentangled Representations. *arXiv:1812.02230 [cs, stat]*, December 2018. URL http://arxiv.org/abs/1812.02230. arXiv: 1812.02230. 3, 9
- Minyoung Huh, Brian Cheung, Tongzhou Wang, and Phillip Isola. The platonic representation hypothesis. *arXiv preprint arXiv:2405.07987*, 2024. 3
- Aapo Hyvarinen and Hiroshi Morioka. Unsupervised Feature Extraction by Time-Contrastive Learning and Nonlinear ICA. arXiv:1605.06336 [cs, stat], May 2016. URL http://arxiv.org/abs/1605.06336. arXiv: 1605.06336. 2, 3, 4, 7
- Aapo Hyvarinen, Juha Karhunen, and Erkki Oja. Independent component analysis. J. Wiley, New York, 2001. ISBN 978-0-471-40540-5. 2, 3
- Aapo Hyvarinen, Hiroaki Sasaki, and Richard E. Turner. Nonlinear ICA Using Auxiliary Variables and Generalized Contrastive Learning. *arXiv:1805.08651 [cs, stat]*, February 2019. URL http://arxiv.org/abs/1805.08651. arXiv: 1805.08651. 2, 3, 4, 6, 7, 22, 23, 24
- Aapo Hyvärinen, Ilyes Khemakhem, and Ricardo Monti. Identifiability of latent-variable and structural-equation models: from linear to nonlinear, February 2023. URL http://arxiv.org/abs/2302.02672.arXiv:2302.02672 [cs, stat]. 2, 3
- Hermanni Hälvä, Sylvain Le Corff, Luc Lehéricy, Jonathan So, Yongjie Zhu, Elisabeth Gassiat, and Aapo Hyvarinen. Disentangling Identifiable Features from Noisy Data with Structured Nonlinear ICA. arXiv:2106.09620 [cs, stat], June 2021. URL http://arxiv.org/abs/2106.09620. arXiv: 2106.09620. 2, 3
- Mark Ibrahim, David Klindt, and Randall Balestriero. Occam's Razor for Self Supervised Learning: What is Sufficient to Learn Good Representations?, June 2024. URL http://arxiv.org/abs/2406.10743. arXiv:2406.10743 [cs]. 2, 3, 4, 5

- Badr Youbi Idrissi, Diane Bouchacourt, Randall Balestriero, Ivan Evtimov, Caner Hazirbas, Nicolas Ballas, Pascal Vincent, Michal Drozdzal, David Lopez-Paz, and Mark Ibrahim. Imagenet-x: Understanding model mistakes with factor of variation annotations, 2022. URL https://arxiv.org/abs/2211.01866. 2, 8, 10, 11, 12
- Hamza Keurti, Patrik Reizinger, Bernhard Schölkopf, and Wieland Brendel. Desiderata for Representation Learning from Identifiability, Disentanglement, and Group-Structuredness. June 2023. URL https://openreview.net/forum?id=r6C86JjuiW. 3, 9
- Ilyes Khemakhem, Diederik Kingma, Ricardo Monti, and Aapo Hyvarinen. Variational Autoencoders and Nonlinear ICA: A Unifying Framework. In *International Conference on Artificial Intelligence and Statistics*, pp. 2207–2217. PMLR, June 2020a. URL http://proceedings.mlr.press/v108/khemakhem20a.html. ISSN: 2640-3498. 2, 3
- Ilyes Khemakhem, Ricardo Pio Monti, Diederik P. Kingma, and Aapo Hyvärinen. ICE-BeeM: Identifiable Conditional Energy-Based Deep Models Based on Nonlinear ICA. arXiv:2002.11537 [cs, stat], October 2020b. URL http://arxiv.org/abs/2002.11537. arXiv: 2002.11537. 2, 3
- Michael Kirchhof, Karsten Roth, Zeynep Akata, and Enkelejda Kasneci. A Non-isotropic Probabilistic Take on Proxy-based Deep Metric Learning, July 2022. URL http://arxiv.org/abs/2207.03784. arXiv:2207.03784 [cs, stat]. 5
- David Klindt, Lukas Schott, Yash Sharma, Ivan Ustyuzhaninov, Wieland Brendel, Matthias Bethge, and Dylan Paiton. Towards Nonlinear Disentanglement in Natural Data with Temporal Sparse Coding. arXiv:2007.10930 [cs, stat], March 2021. URL http://arxiv.org/abs/2007.10930. arXiv: 2007.10930. 2, 3
- Alex Krizhevsky, Ilya Sutskever, and Geoffrey E Hinton. Imagenet classification with deep convolutional neural networks. *Advances in neural information processing systems*, 25, 2012. 1
- Francesco Locatello, Stefan Bauer, Mario Lucic, Gunnar Raetsch, Sylvain Gelly, Bernhard Schölkopf, and Olivier Bachem. Challenging Common Assumptions in the Unsupervised Learning of Disentangled Representations. In *International Conference on Machine Learning*, pp. 4114–4124. PMLR, May 2019. URL http://proceedings.mlr.press/v97/locatello19a.html. ISSN: 2640-3498. 2, 8, 9, 10
- Francesco Locatello, Ben Poole, Gunnar Rätsch, Bernhard Schölkopf, Olivier Bachem, and Michael Tschannen. Weakly-Supervised Disentanglement Without Compromises. arXiv:2002.02886 [cs, stat], October 2020. URL http://arxiv.org/abs/2002.02886. arXiv: 2002.02886. 2, 3
- Tomas Mikolov. Efficient estimation of word representations in vector space. arXiv preprint arXiv:1301.3781, 2013. 2
- Tomas Mikolov, Ilya Sutskever, Kai Chen, Greg S Corrado, and Jeff Dean. Distributed Representations of Words and Phrases and their Compositionality. In *Advances in Neural Information Processing Systems*, volume 26. Curran Associates, Inc., 2013. URL https://papers.nips.cc/paper_files/paper/2013/hash/9aa42b31882ec039965f3c4923ce901b-Abstract.html. 1, 2
- Hiroshi Morioka and Aapo Hyvarinen. Connectivity-contrastive learning: Combining causal discovery and representation learning for multimodal data. In *Proceedings of The 26th International Conference on Artificial Intelligence and Statistics*, pp. 3399–3426. PMLR, April 2023. URL https://proceedings.mlr.press/v206/morioka23a.html. ISSN: 2640-3498. 2, 3
- Hiroshi Morioka, Hermanni Hälvä, and Aapo Hyvärinen. Independent Innovation Analysis for Nonlinear Vector Autoregressive Process. *arXiv:2006.10944 [cs, stat]*, February 2021. URL https://arxiv.org/abs/2006.10944. arXiv: 2006.10944. 2, 3
- Luca Moschella, Valentino Maiorca, Marco Fumero, Antonio Norelli, Francesco Locatello, and Emanuele Rodolà. Relative representations enable zero-shot latent space communication, March 2023. URL http://arxiv.org/abs/2209.15430. arXiv:2209.15430 [cs]. 3

- Kiho Park, Yo Joong Choe, and Victor Veitch. The Linear Representation Hypothesis and the Geometry of Large Language Models, November 2023. URL http://arxiv.org/abs/2311.03658.arXiv:2311.03658 [cs, stat]. 1, 2, 3
- David Pfau, Irina Higgins, Alex Botev, and Sébastien Racanière. Disentangling by Subspace Diffusion. In *Advances in Neural Information Processing Systems*, volume 33, pp. 17403–17415. Curran Associates, Inc., 2020. URL https://proceedings.neurips.cc/paper/2020/hash/c9f029a6a1b20a8408f372351b321dd8-Abstract.html. 3, 9
- Geoffrey Roeder, Luke Metz, and Diederik P. Kingma. On Linear Identifiability of Learned Representations. arXiv:2007.00810 [cs, stat], July 2020. URL http://arxiv.org/abs/2007.00810. arXiv: 2007.00810. 3
- Evgenia Rusak, Patrik Reizinger, Attila Juhos, Oliver Bringmann, Roland S. Zimmermann, and Wieland Brendel. InfoNCE: Identifying the Gap Between Theory and Practice, June 2024. URL http://arxiv.org/abs/2407.00143. arXiv:2407.00143 [cs, stat]. 2, 3, 4, 7, 9
- Adly Templeton, Tom Conerly, Jonathan Marcus, Jack Lindsey, Trenton Bricken, and et al. Scaling Monosemanticity: Extracting Interpretable Features from Claude 3 Sonnet, 2024. URL https://transformer-circuits.pub/2024/scaling-monosemanticity. 1
- Julius von Kügelgen, Yash Sharma, Luigi Gresele, Wieland Brendel, Bernhard Schölkopf, Michel Besserve, and Francesco Locatello. Self-Supervised Learning with Data Augmentations Provably Isolates Content from Style, June 2021. URL http://arxiv.org/abs/2106.04619. arXiv: 2106.04619. 2, 3, 4
- Yifei Wang, Qi Zhang, Yisen Wang, Jiansheng Yang, and Zhouchen Lin. Chaos is a Ladder: A New Theoretical Understanding of Contrastive Learning via Augmentation Overlap, May 2022. URL http://arxiv.org/abs/2203.13457. arXiv:2203.13457 [cs, stat]. 5, 9, 10
- Wikipedia. Gibbs' inequality, 2024a. URL https://en.wikipedia.org/w/index.php? title=Gibbs%27_inequality&oldid=1231436245. Online; accessed 10-September-2024. 18
- Wikipedia. Tietze extension theorem, 2024b. URL https://en.wikipedia.org/w/index.php?title=Tietze_extension_theorem&oldid=1237682676. Online; accessed 10-September-2024. 17
- Sewall Wright. Correlation and causation. Journal of Agricultural Research, (7), 1921. 9
- Zhirong Wu, Yuanjun Xiong, Stella X. Yu, and Dahua Lin. Unsupervised Feature Learning via Non-Parametric Instance Discrimination. pp. 3733-3742, 2018. URL https://openaccess.thecvf.com/content_cvpr_2018/html/Wu_Unsupervised_Feature_Learning_CVPR_2018_paper.html. 4
- Qi Zhang, Yifei Wang, and Yisen Wang. Identifiable Contrastive Learning with Automatic Feature Importance Discovery, October 2023. URL http://arxiv.org/abs/2310.18904.arXiv:2310.18904 [cs]. 3
- Roland S. Zimmermann, Yash Sharma, Steffen Schneider, Matthias Bethge, and Wieland Brendel. Contrastive Learning Inverts the Data Generating Process. arXiv:2102.08850 [cs], February 2021. URL http://arxiv.org/abs/2102.08850. arXiv: 2102.08850. 2, 3, 4, 5, 7, 9

A IDENTIFIABILITY OF LATENTS DRAWN FROM A VMF AROUND CLUSTER VECTORS

This section contains the formal statement and proof of our main theoretical result. Appx. A.1 contains the definition and properties of affine generator systems, a useful mathematical object we rely on in our proof. Appx. A.2 contains the assumptions and the proof for the four combinations of unit-normalized and non-normalized features and cluster vectors for parametric instance discrimination, whereas Appx. A.3 discusses a special case, supervised classification.

A.1 AFFINE GENERATOR SYSTEMS

Definition 1 (Affine Generator System). A system of vectors $\{v_c \in \mathbb{R}^d | c \in \mathscr{C}\}$ is called an affine generator system if the affine hull defined by them is \mathbb{R}^d . More precisely, any vector in \mathbb{R}^d is an affine linear combination of the vectors in the system. Put into symbols: for any $v \in \mathbb{R}^d$ there exist coefficients $\alpha_c \in \mathbb{R}$, such that

$$v = \sum_{c \in \mathscr{C}} \alpha_c v_c$$
 and $\sum_{c \in \mathscr{C}} \alpha_c = 1.$ (3)

Lemma 1 (Properties of affine generator systems). The following hold for any affine generator system $\{v_c \in \mathbb{R}^d | c \in \mathcal{C}\}$:

- 1. for any $a \in \mathcal{C}$ the system $\{v_c v_a | c \in \mathcal{C}\}$ is now a generator system of \mathbb{R}^d ;
- 2. the invertible linear image of an affine generator system is also an affine generator system.

A.2 IDENTIFIABILITY OF PARAMETRIC INSTANCE DISCRIMINATION

Assumptions 1C (DGP with vMF samples around cluster vectors). Assume the following DGP:

- (i) There exists a finite set of classes \mathscr{C} , represented by a set of unit-norm d-dimensional cluster-vectors $\{v_c|c\in\mathscr{C}\}\subseteq\mathbb{S}^{d-1}$ such that they form an affine generator system of \mathbb{R}^d .
- (ii) There is a finite set of instance labels $\mathscr I$ and a well-defined, surjective class function $\mathscr C:\mathscr I\to\mathscr C$ (every label belongs to exactly one class and every class is in use).
- (iii) A data sample x belongs to class $C = \mathcal{C}(I)$ and is labeled with a uniformly-chosen instance label, i.e., $I \in Uni(\mathcal{I})$.
- (iv) The latent $z \in \mathbb{S}^{d-1}$ of our data sample with label I is drawn from a vMF distribution around the cluster vector v_C , where $C = \mathcal{C}(I)$:

$$z \sim p(z|C) \propto e^{\alpha \langle v_C, z \rangle}$$
 (4)

(v) The data sample x is generated by passing the latent z through a continuous and injective generator function $g: \mathbb{S}^{d-1} \to \mathbb{R}^D$, i.e., x = g(z).

Assume that, using the DIET objective (6), we train a continuous encoder $f: \mathbb{R}^D \to \mathbb{R}^d$ on x and a linear classification head W on top of f. The rows of W are $\{w_i^\top \mid i \in \mathscr{I}\}$. In other words, W computes similarities (scalar products) between its rows and the embeddings:

$$W: f(x) \mapsto [\langle w_i, f(x) \rangle |_{i \in \mathscr{I}}].$$
 (5)

In DIET, we optimize the following objective amongst all possible continuous encoders f, linear classifiers W, and $\beta > 0$:

$$\mathcal{L}(\boldsymbol{f}, \boldsymbol{W}, \beta) = \mathbb{E}_{(\boldsymbol{x}, I)} \left[-\ln \frac{e^{\beta \langle \boldsymbol{w}_I, \boldsymbol{f}(\boldsymbol{x}) \rangle}}{\sum_{j \in \mathscr{I}} e^{\beta \langle \boldsymbol{w}_j, \boldsymbol{f}(\boldsymbol{x}) \rangle}} \right]$$
(6)

Theorem 1C (Identifiability of latents drawn from a vMF around cluster vectors). Let (f, W, β) globally minimize the DIET objective (6) under the following additional constraints:

- C1. both the embeddings f(x) and w_i 's are unit-normalized. Then:
 - (a) $h = f \circ g$ is orthogonal linear, i.e., the latents are identified up to an orthogonal linear transformation;
 - (b) $w_i = h(v_{C(i)})$ for any $i \in \mathcal{I}$, i.e., w_i 's identify the cluster-vectors v_c up to the same orthogonal linear transformation;

- (c) $\beta = \alpha$, the temperature of the vMF distribution is also identified.
- C2. the embeddings f(x) are unit-normalized, the w_i 's are unnormalized. Then:
 - (a) $h = f \circ g$ is orthogonal linear;
 - (b) $\mathbf{w}_i = \frac{\alpha}{\beta} \mathbf{h}(\mathbf{v}_{\mathcal{C}(i)}) + \mathbf{\psi}$ for any $i \in \mathcal{I}$, where $\mathbf{\psi}$ is a constant vector independent of i.
- C3. the embeddings f(x) are unnormalized, while the w_i 's are unit-normalized. If the system $\{v_c|c\}$ is diverse enough in the sense of Assum. 2, then:
 - (a) $\mathbf{w}_i = \mathcal{O}\mathbf{v}_{\mathcal{C}(i)}$, for any $i \in \mathcal{I}$, where \mathcal{O} is orthogonal linear;
 - (b) $h = f \circ g = \frac{\alpha}{\beta} \mathcal{O}$ with the same orthogonal linear transformation, but scaled with $\frac{\alpha}{\beta}$.
- C4. neither the embeddings f(x) nor the rows of W are unit-normalized. Then:
 - (a) $h = f \circ g$ is linear;
 - (b) \mathbf{w}_i identifies $\mathbf{v}_{\mathcal{C}(i)}$ up to an affine linear transformation.

Furthermore, in all cases, the row vectors that belong to samples of the same class are equal, i.e., for any $i, j \in \mathcal{I}$, C(i) = C(j) implies $\mathbf{w}_i = \mathbf{w}_j$.

Remark. In cases C2 and C4, the cluster vectors are unnormalized and, therefore, can absorb the temperature parameter β . Thus β can be set to 1 without loss of generality. In case C3, it is f that can absorb β .

Assumption 2 (Diverse data). The system $\{v_c|c\in\mathscr{C}\}$ is said to be diverse enough, if the following $|\mathscr{C}|\times 2d$ matrix has full column rank of 2d:

$$\begin{pmatrix}
\dots & \dots & \dots \\
(\boldsymbol{v}_c \odot \boldsymbol{v}_c)^\top & \boldsymbol{v}_c^\top \\
\dots & \dots & \dots
\end{pmatrix},$$
(7)

where $[x \odot y]_i = x_i y_i$ is the elementwise- or Hadamard product.

As long as $|\mathcal{C}| \geq 2d$, this property holds almost surely w.r.t. the Lebesgue-measure of \mathbb{S}^{d-1} or any continuous probability distribution of $\mathbf{v}_c \in \mathbb{S}^{d-1}$.

Proof. Step 1: Deriving an equation characterizing the global optimizers of the objective.

Rewriting the objective in terms of latents: we plug the expression x = g(z) into the optimization objective (6) to express the dependence in terms of the latents z:

$$\mathcal{L}(\boldsymbol{f}, \boldsymbol{W}, \beta) = \mathbb{E}_{(\boldsymbol{z}, I)} \left[-\ln \frac{e^{\beta \langle \boldsymbol{w}_I, \boldsymbol{f} \circ \boldsymbol{g}(\boldsymbol{z}) \rangle}}{\sum_{j \in \mathscr{J}} e^{\beta \langle \boldsymbol{w}_j, \boldsymbol{f} \circ \boldsymbol{g}(\boldsymbol{z}) \rangle}} \right] = \mathcal{L}_{\boldsymbol{z}}(\boldsymbol{f} \circ \boldsymbol{g}, \boldsymbol{W}, \beta), \tag{8}$$

where the optimization is still over f (and not $h = f \circ g$).

We note that the generator g is, by assumption, continuously invertible on the *compact* set \mathbb{S}^{d-1} . Therefore, its image $g(\mathbb{S}^{d-1})$ is compact, too, and its inverse g^{-1} is also continuous. By Tietze's extension theorem (Wikipedia, 2024b), g^{-1} can be continuously extended to a function $F: \mathbb{R}^D \to \mathbb{S}^{d-1}$. Therefore, any continuous function $h: \mathbb{S}^{d-1} \to \mathbb{R}^d$ can take the role of $f \circ g$ by substituting $f = h \circ F$ continuous, since now $f \circ g = h \circ (F \circ g) = h \circ id_{\mathbb{S}^{d-1}} = h$.

Hence, minimizing $\mathcal{L}_z(f \circ g, W, \beta)$ (and by extension $\mathcal{L}(f, W, \beta)$) for continuous f equates to minimizing $\mathcal{L}_z(h, W, \beta)$ for continuous h:

$$\mathcal{L}_{z}(\boldsymbol{h}, \boldsymbol{W}, \beta) = \mathbb{E}_{(\boldsymbol{z}, I)} \left[-\ln \frac{e^{\beta \langle \boldsymbol{w}_{I}, \boldsymbol{h}(\boldsymbol{z}) \rangle}}{\sum_{j \in \mathscr{I}} e^{\beta \langle \boldsymbol{w}_{j}, \boldsymbol{h}(\boldsymbol{z}) \rangle}} \right].$$
(9)

Expressing the condition for global optimality of the objective: We rewrite the objective (9) by 1) using the indicator variable $\delta_{I=i}$ of the event $\{I=i\}$ and 2) applying the law of total expectation:

$$\mathcal{L}_{\boldsymbol{z}}(\boldsymbol{h}, \boldsymbol{W}, \beta) = \mathbb{E}_{(\boldsymbol{z}, I)} \left[-\sum_{i \in \mathscr{A}} \delta_{I=i} \ln \frac{e^{\beta \langle \boldsymbol{w}_i, \boldsymbol{h}(\boldsymbol{z}) \rangle}}{\sum_{j \in \mathscr{A}} e^{\beta \langle \boldsymbol{w}_j, \boldsymbol{h}(\boldsymbol{z}) \rangle}} \right]$$
(10)

$$= \mathbb{E}_{z} \left[\mathbb{E}_{I} \left[-\sum_{i \in \mathscr{I}} \delta_{I=i} \ln \frac{e^{\beta \langle \boldsymbol{w}_{i}, \boldsymbol{h}(\boldsymbol{z}) \rangle}}{\sum_{j \in \mathscr{I}} e^{\beta \langle \boldsymbol{w}_{j}, \boldsymbol{h}(\boldsymbol{z}) \rangle}} \, \middle| \, \boldsymbol{z} \right] \right]. \tag{11}$$

Using the properties that $\mathbb{E}[A f(B)|B] = \mathbb{E}[A|B]f(B)$ and that $\mathbb{E}[\delta_{I=i}] = \mathbb{P}(I=i)$, we conclude that:

$$\mathcal{L}_{\boldsymbol{z}}(\boldsymbol{h}, \boldsymbol{W}, \beta) = \mathbb{E}_{\boldsymbol{z}} \left[-\sum_{i \in \mathscr{I}} \mathbb{E}_{I} \left[\delta_{I=i} \ln \frac{e^{\beta \langle \boldsymbol{w}_{i}, \boldsymbol{h}(\boldsymbol{z}) \rangle}}{\sum_{j \in \mathscr{I}} e^{\beta \langle \boldsymbol{w}_{j}, \boldsymbol{h}(\boldsymbol{z}) \rangle}} \, \middle| \, \boldsymbol{z} \right] \right]$$
(12)

$$= \mathbb{E}_{z} \left[-\sum_{i \in \mathscr{I}} \mathbb{E}_{I} \left[\delta_{I=i} \middle| z \right] \ln \frac{e^{\beta \langle \boldsymbol{w}_{i}, \boldsymbol{h}(\boldsymbol{z}) \rangle}}{\sum_{j \in \mathscr{I}} e^{\beta \langle \boldsymbol{w}_{j}, \boldsymbol{h}(\boldsymbol{z}) \rangle}} \right]$$
(13)

$$= \mathbb{E}_{z} \left[-\sum_{i \in \mathscr{I}} \mathbb{P}(I = i | z) \ln \frac{e^{\beta \langle w_{i}, h(z) \rangle}}{\sum_{j \in \mathscr{I}} e^{\beta \langle w_{j}, h(z) \rangle}} \right].$$
(14)

By Gibbs' inequality (Wikipedia, 2024a), the cross-entropy inside the expectation is globally minimized if and only if

$$\frac{e^{\beta \langle \boldsymbol{w}_i, \boldsymbol{h}(\boldsymbol{z}) \rangle}}{\sum_{j \in \mathscr{J}} e^{\beta \langle \boldsymbol{w}_j, \boldsymbol{h}(\boldsymbol{z}) \rangle}} = \mathbb{P}(I = i | \boldsymbol{z}), \quad \text{for any } i \in \mathscr{I}.$$
(15)

Moreover, the entire expectation is globally minimized if and only if the above equality (15) holds almost everywhere for $z \in \mathbb{S}^{d-1}$.

Using that instance label I is uniformly distributed, or $\mathbb{P}(I=j) = \mathbb{P}(I=i)$, the likelihood of the sample being in class i can be expressed via Bayes' theorem as:

$$\mathbb{P}(I=i|\boldsymbol{z}) = \frac{p(\boldsymbol{z}|I=i)\mathbb{P}(I=i)}{\sum_{j\in\mathcal{J}}p(\boldsymbol{z}|I=j)\mathbb{P}(I=j)} = \frac{p(\boldsymbol{z}|I=i)}{\sum_{j\in\mathcal{J}}p(\boldsymbol{z}|I=j)}.$$
 (16)

Substituting (16) into (15) yields that for any $i \in \mathscr{I}$ and almost everywhere w.r.t. $z \in \mathbb{S}^{d-1}$:

$$\frac{e^{\beta \langle \boldsymbol{w}_i, \boldsymbol{h}(\boldsymbol{z}) \rangle}}{\sum_{j \in \mathscr{I}} e^{\beta \langle \boldsymbol{w}_j, \boldsymbol{h}(\boldsymbol{z}) \rangle}} = \frac{p(\boldsymbol{z}|I=i)}{\sum_{j \in \mathscr{I}} p(\boldsymbol{z}|I=j)}.$$
(17)

We now divide the equation (17) for the probability of a sample having label i with that of having label k and take the logarithm. This yields that $\mathcal{L}_{z}(h, W, \beta)$ is globally minimized if and only if

$$\beta \langle \boldsymbol{w}_i - \boldsymbol{w}_k, \boldsymbol{h}(\boldsymbol{z}) \rangle = \ln \frac{p(\boldsymbol{z}|I=i)}{p(\boldsymbol{z}|I=k)}$$
 (18)

holds for any $i, k \in \mathcal{I}$ and almost everywhere w.r.t. $z \in \mathbb{S}^{d-1}$.

Plugging in the vMF distribution: Plugging the assumed conditional distribution from (4) into (18) yields the equivalent expression:

$$\beta \langle \boldsymbol{w}_i - \boldsymbol{w}_k, \boldsymbol{h}(\boldsymbol{z}) \rangle = \alpha \langle \boldsymbol{v}_{\mathcal{C}(i)} - \boldsymbol{v}_{\mathcal{C}(k)}, \boldsymbol{z} \rangle, \tag{19}$$

which holds for any $i, k \in \mathscr{I}$ and almost everywhere w.r.t. $z \in \mathbb{S}^{d-1}$. Since h is continuous, the equation holds almost everywhere w.r.t. z if and only if it holds for all $z \in \mathbb{S}^{d-1}$.

Observe that if $h = id|_{\mathbb{S}^{d-1}}$, $w_i = v_{\mathcal{C}(i)}$ for any $i \in \mathscr{I}$, and $\beta = \alpha$, then the equation is satisfied. Thus, we can conclude that the global minimum of the cross-entropy loss is achieved.

Step 2: Solving the equation for h, W and proving identifiability.

We now find all solutions to prove the identifiability of the latent variables and that of the cluster vectors. Denote $\tilde{w}_i = \frac{\beta}{\alpha} w_i$ to simplify the above equation to:

$$\langle \tilde{\boldsymbol{w}}_i - \tilde{\boldsymbol{w}}_k, \boldsymbol{h}(\boldsymbol{z}) \rangle = \langle \boldsymbol{v}_{\mathcal{C}(i)} - \boldsymbol{v}_{\mathcal{C}(k)}, \boldsymbol{z} \rangle.$$
 (20)

h is injective and has full-dimensional image: We prove that h is injective. Assume that $h(z_1) = h(z_2)$ for some $z_1, z_2 \in \mathbb{S}^{d-1}$. Plugging z_1 and z_2 into (20) and subtracting the two equations yields:

$$0 = \langle \tilde{\boldsymbol{w}}_i - \tilde{\boldsymbol{w}}_k, \boldsymbol{h}(\boldsymbol{z}_1) - \boldsymbol{h}(\boldsymbol{z}_2) \rangle = \langle \boldsymbol{v}_{\mathcal{C}(i)} - \boldsymbol{v}_{\mathcal{C}(k)}, \boldsymbol{z}_1 - \boldsymbol{z}_2 \rangle, \tag{21}$$

for any i,k. However, as the cluster vectors $\{v_c|c\}$ form an affine generator system, the vectors $\{v_{\mathcal{C}(i)} - v_{\mathcal{C}(k)}|i,k\}$ form a generator system of \mathbb{R}^d (see Lem. 1). Therefore, $\langle y, z_1 - z_2 \rangle = 0$, for any $y \in \mathbb{R}^d$, which holds if and only if $z_1 = z_2$. Hence, h is injective.

By the Borsuk-Ulam theorem, for any continuous map from \mathbb{S}^{d-1} to a space of dimensionality at most d-1 there exists some pair of antipodal points that are mapped to the same point. Consequently, no such function can be injective at the same time. Since $h: \mathbb{S}^{d-1} \to \mathbb{R}^d$ is injective, the linear span of its image must be \mathbb{R}^d .

Collapse of w_i 's: We prove that $\tilde{w}_i = \tilde{w}_k$ if C(i) = C(k), i.e., samples from the same cluster will have equal rows of W associated with them.

Assume that C(i) = C(k) and substitute them into (20):

$$\langle \tilde{\boldsymbol{w}}_i - \tilde{\boldsymbol{w}}_k, \boldsymbol{h}(\boldsymbol{z}) \rangle = 0 \quad \text{for any } \boldsymbol{z} \in \mathbb{S}^{d-1}.$$
 (22)

However, we have just seen that the linear span of the image of h is \mathbb{R}^d , which implies that $\tilde{w}_i = \tilde{w}_k$. We may abuse our notation by setting $\tilde{w}_c = \tilde{w}_i$ if C(i) = c, which yields a new form for (20):

$$\langle \tilde{\boldsymbol{w}}_a - \tilde{\boldsymbol{w}}_b, \boldsymbol{h}(\boldsymbol{z}) \rangle = \langle \boldsymbol{v}_a - \boldsymbol{v}_b, \boldsymbol{z} \rangle,$$
 (23)

for any $a, b \in \mathscr{C}$ and any $z \in \mathbb{S}^{d-1}$.

Linear transformation from $v_a - v_b$ **to** $\tilde{w}_a - \tilde{w}_b$: We now prove the existence of a linear map \mathcal{A} on \mathbb{R}^d such that $\mathcal{A}(v_a - v_b) = \tilde{w}_a - \tilde{w}_b$ for any $a, b \in \mathscr{C}$. For this, we prove that the following mapping is well-defined:

$$A: \sum_{a,b \in \mathscr{C}} \lambda_{ab}(\boldsymbol{v}_a - \boldsymbol{v}_b) \mapsto \sum_{a,b \in \mathscr{C}} \lambda_{ab}(\tilde{\boldsymbol{w}}_a - \tilde{\boldsymbol{w}}_b). \tag{24}$$

Since the system $\{v_a - v_b|a,b\}$ is not necessarily linearly independent, we have to prove that the mapping is independent of the choice of the linear combination. More precisely if for some coefficients $\lambda_{ab}, \lambda'_{ab}$

$$\sum_{a,b\in\mathscr{C}} \lambda_{ab}(\boldsymbol{v}_a - \boldsymbol{v}_b) = \sum_{a,b\in\mathscr{C}} \lambda'_{ab}(\boldsymbol{v}_a - \boldsymbol{v}_b)$$
 (25)

holds, then it should be implied that

$$\sum_{a,b\in\mathscr{C}} \lambda_{ab}(\tilde{\boldsymbol{w}}_a - \tilde{\boldsymbol{w}}_b) = \sum_{a,b\in\mathscr{C}} \lambda'_{ab}(\tilde{\boldsymbol{w}}_a - \tilde{\boldsymbol{w}}_b). \tag{26}$$

Assume that (25) holds. Then, the difference of the two sides is:

$$0 = \sum_{a,b \in \mathscr{C}} (\lambda_{ab} - \lambda'_{ab})(\boldsymbol{v}_a - \boldsymbol{v}_b). \tag{27}$$

Taking the scalar product with an arbitrary $z \in \mathbb{S}^{d-1}$ and using the linearity of the scalar product gives us:

$$0 = \langle \sum_{a,b \in \mathscr{C}} (\lambda_{ab} - \lambda'_{ab})(\boldsymbol{v}_a - \boldsymbol{v}_b), \boldsymbol{z} \rangle = \sum_{a,b \in \mathscr{C}} (\lambda_{ab} - \lambda'_{ab}) \langle \boldsymbol{v}_a - \boldsymbol{v}_b, \boldsymbol{z} \rangle.$$
(28)

Now using (23) yields:

$$0 = \sum_{a,b \in \mathscr{C}} (\lambda_{ab} - \lambda'_{ab}) \langle \tilde{\boldsymbol{w}}_a - \tilde{\boldsymbol{w}}_b, \boldsymbol{h}(\boldsymbol{z}) \rangle = \langle \sum_{a,b \in \mathscr{C}} (\lambda_{ab} - \lambda'_{ab}) (\tilde{\boldsymbol{w}}_a - \tilde{\boldsymbol{w}}_b), \boldsymbol{h}(\boldsymbol{z}) \rangle.$$
(29)

However, the linear span of the image of h is \mathbb{R}^d , which implies that

$$\sum_{a,b\in\mathscr{C}} (\lambda_{ab} - \lambda'_{ab})(\tilde{\boldsymbol{w}}_a - \tilde{\boldsymbol{w}}_b) = 0, \tag{30}$$

equivalent to (26). Therefore, the mapping is well-defined and the linearity of \mathcal{A} follows.

h is linear: Equation (23) becomes:

$$\langle \mathcal{A}(\boldsymbol{v}_a - \boldsymbol{v}_b), \boldsymbol{h}(\boldsymbol{z}) \rangle = \langle \boldsymbol{v}_a - \boldsymbol{v}_b, \boldsymbol{z} \rangle,$$
 (31)

for any $a, b \in \mathcal{C}$ and any $z \in \mathbb{S}^{d-1}$. Nevertheless, $\{v_a - v_b | a, b \in \mathcal{C}\}$ is a generator system of \mathbb{R}^d , and, hence, (31) is equivalent to

$$\langle \mathcal{A} y, h(z) \rangle = \langle y, z \rangle, \quad \text{for any } y \in \mathbb{R}^d \text{ and any } z \in \mathbb{S}^{d-1}.$$
 (32)

This is further equivalent to

$$\langle \boldsymbol{y}, \mathcal{A}^{\top} \boldsymbol{h}(\boldsymbol{z}) \rangle = \langle \boldsymbol{y}, \boldsymbol{z} \rangle.$$
 (33)

Since y is arbitrary, we conclude that $\mathcal{A}^{\top} h(z) = z$ for any $z \in \mathbb{S}^{d-1}$. Therefore \mathcal{A} is an invertible transformation and $h = (\mathcal{A}^{\top})^{-1}$ is linear.

Proving Thm. 1C case C4: We have shown that h is linear. Furthermore, from (31) it follows, by fixing b and defining $\psi = Av_b - w_b$, that

$$\tilde{\boldsymbol{w}}_a = \mathcal{A}\boldsymbol{v}_a + \boldsymbol{\psi}, \quad \text{for any } a \in \mathscr{C},$$
 (34)

which proves case C4 of Thm. 1C.

Proving Thm. 1C case C2: As a special case of the previous one, now we assume that h(z) is unit-normalized and maps \mathbb{S}^{d-1} to \mathbb{S}^{d-1} . That amounts to $h = (\mathcal{A}^\top)^{-1}$ being linear, norm-preserving, and therefore orthogonal. Consequently \mathcal{A} is also orthogonal, $h = \mathcal{A}$ and (34) simplifies to $\frac{\beta}{\alpha} w_a = \tilde{w}_a = \mathcal{A} v_a + \psi = h(v_a) + \psi$, which proves C2 of Thm. 1C.

Proving Thm. 1C case C1: We now assume that both h and w_i 's are unit-normalized. Consequently, h = A is orthogonal linear and $w_a = \frac{\alpha}{\beta} A v_a + \psi$.

Therefore, on one hand, the w_a 's lie on a d-dimensional hypersphere of radius $\frac{\alpha}{\beta}$ and center ψ . On the other hand, by definition, w_a 's also lie on the unit hypersphere \mathbb{S}^{d-1} .

Since the system $\{w_a|a\in\mathscr{C}\}$ is the bijective affine linear image of the affine generator system $\{v_a|a\in\mathscr{C}\}$, $\{w_a|a\in\mathscr{C}\}$ is also an affine generator system (Lem. 1). Consequently, there could be at most one hypersphere in \mathbb{R}^d which contains all the w_a 's. Hence $\frac{\alpha}{\beta}=1$, $\psi=0$, and $w_a=h(v_a)$, which proves C1 of Thm. 1C.

Proving Thm. 1C case C3: Finally, we assume that w_i 's are unit-normalized. As this is a special case of Thm. 1C C4, we know that there exists a constant vector ψ such that:

$$\boldsymbol{w}_a = \frac{\alpha}{\beta} \mathcal{A} \boldsymbol{v}_a + \boldsymbol{\psi},\tag{35}$$

for any $a \in \mathscr{C}$. We are going to prove that $\mathcal{O} = \frac{\alpha}{\beta} \mathcal{A}$ is orthogonal and $\psi = \mathbf{0}$.

Let $\mathcal{O} = \mathcal{U}^{\top} \Sigma \mathcal{V}$ be the singular value decomposition (SVD) of \mathcal{O} . Premultiplying with \mathcal{U} yields:

$$\mathcal{U}\boldsymbol{w}_a = \Sigma \mathcal{V}\boldsymbol{v}_a + \mathcal{U}\boldsymbol{\psi}. \tag{36}$$

As orthogonal transformations \mathcal{U} and \mathcal{V} keep their arguments unit-normalized and $\{\mathcal{V}v_a - \mathcal{V}v_b\}$ is still an affine generator system (Lem. 1), we may assume without the loss of generality that

$$\boldsymbol{w}_a = \Sigma \boldsymbol{v}_a + \boldsymbol{\psi},\tag{37}$$

for any $a \in \mathcal{C}$, where all v_a 's and w_a 's are unit-normalized.

Let us assume that $\psi \neq 0$. In that case both sides of (37) can be scaled such that the offset ψ has unit norm. In this case w_a 's are no longer on the unit hypersphere, but they instead have a mutual norm r. Assuming that the diagonal elements of Σ are $\sigma = (\sigma_1, \ldots, \sigma_d)$, this is equivalent to:

$$r^{2} = \|\Sigma v_{a} + \psi\|^{2} = \|\Sigma v_{a}\|^{2} + 2\langle \Sigma v_{a}, \psi \rangle + \|\psi\|^{2}$$
(38)

$$= \langle \boldsymbol{v}_a \odot \boldsymbol{v}_a, \boldsymbol{\sigma} \odot \boldsymbol{\sigma} \rangle + \langle \boldsymbol{v}_a, 2\boldsymbol{\sigma} \odot \boldsymbol{\psi} \rangle + 1, \tag{39}$$

where $[x \odot y]_i = x_i y_i$ is the elementwise product. Eq. (39) is equivalent to the following:

$$(\boldsymbol{v}_a \odot \boldsymbol{v}_a)^{\top} (\boldsymbol{\sigma} \odot \boldsymbol{\sigma}) + \boldsymbol{v}_a^{\top} (2\boldsymbol{\sigma} \odot \boldsymbol{\psi}) - r^2 = -1.$$
(40)

Collecting the equations for all $a \in \mathcal{C}$ yields:

$$\mathcal{D}\begin{pmatrix} \boldsymbol{\sigma} \odot \boldsymbol{\sigma} \\ 2\boldsymbol{\sigma} \odot \boldsymbol{\psi} \\ r^2 \end{pmatrix} = -\mathbf{1}_{|\mathscr{C}|},\tag{41}$$

where \mathcal{D} is the following $|\mathscr{C}| \times (2d+1)$ matrix:

$$\mathcal{D} = \begin{pmatrix} \dots & \dots & \dots \\ (\boldsymbol{v}_a \odot \boldsymbol{v}_a)^\top & \boldsymbol{v}_a^\top & -1 \\ \dots & \dots & \dots \end{pmatrix}. \tag{42}$$

By Assum. 2, the left $|\mathscr{C}| \times 2d$ submatrix of \mathcal{D} has full rank of 2d. Consequently, the solution space to the more general, linear equation $\mathcal{D}t = -\mathbf{1}_{|\mathscr{C}|}$, where $t \in \mathbb{R}^d$, has a dimensionality of at most 1. Using the unit-normality of v_a 's, we see that $(v_a \odot v_a)^{\top} \mathbf{1}_d = 1$. From this, it follows that the solutions are exactly the following:

$$\boldsymbol{t} = \begin{pmatrix} \gamma \cdot \mathbf{1}_d \\ \mathbf{0}_d \\ \gamma + 1 \end{pmatrix}, \quad \text{where } \gamma \in \mathbb{R}. \tag{43}$$

Therefore, for any solution of (41) there exists γ such that:

$$\boldsymbol{\sigma} \odot \boldsymbol{\sigma} = \gamma \cdot \mathbf{1}_d \tag{44}$$

$$\boldsymbol{\sigma}\odot\boldsymbol{\psi}=\mathbf{0}_{d}.\tag{45}$$

However, as the original transformation \mathcal{A} was invertible, all singular values σ_i are strictly positive and, thus, it follows that $\psi = 0$. Technically speaking, this is a contradiction to our initial assumption that $\psi \neq \mathbf{0}$. Thus, it follows that $\psi = \mathbf{0}$.

Therefore, (37) becomes:

$$\boldsymbol{w}_a = \Sigma \boldsymbol{v}_a,\tag{46}$$

where all v_a 's and w_a 's are unit-normalized. Following the same derivation yields:

$$1 = \|\Sigma \boldsymbol{v}_a\|^2 = (\boldsymbol{v}_a \odot \boldsymbol{v}_a)^\top (\boldsymbol{\sigma} \odot \boldsymbol{\sigma}), \tag{47}$$

or, after collecting the equations for all $a \in \mathscr{C}$:

$$\mathcal{B}(\boldsymbol{\sigma}\odot\boldsymbol{\sigma})=\mathbf{1}_{|\mathscr{C}|},\tag{48}$$

where \mathcal{B} is the $|\mathscr{C}| \times d$ matrix

$$\mathcal{B} = \begin{pmatrix} \dots & \dots \\ (\boldsymbol{v}_a \odot \boldsymbol{v}_a)^\top \\ \dots & \dots \end{pmatrix}. \tag{49}$$

By Assum. 2, \mathcal{B} has full rank, thus, there is at most one solution to the equation $\mathcal{B}t=\mathbf{1}_{|\mathscr{C}|}$. Due to the unit-normality of v_a 's, this solution is exactly $t=\mathbf{1}_d$. However, as the singular values σ_i are all positive, the only solution to $\sigma \odot \sigma = \mathbf{1}_d$ is $\sigma = \mathbf{1}_d$. This is equivalent to saying that $\mathcal{O} = \frac{\alpha}{\beta} \mathcal{A}$ is

Furthermore, $h = (A^{\top})^{-1} = (\frac{\beta}{\alpha} \mathcal{O}^{\top})^{-1} = \frac{\alpha}{\beta} \mathcal{O}$.

IDENTIFIABILITY OF SUPERVISED CLASSIFICATION

В THE GENEALOGY OF CROSS-ENTROPY-BASED CLASSIFICATION METHODS

This section provides the necessary background on auxiliary-variable ICA and discusses the connection between ICA and DIET, and InfoNCE and DIET.

B.1 AUXILIARY-VARIABE NONLINEAR ICA: GENERALIZED CONTRASTIVE LEARNING (GCL)

In this section, we discuss the most general auxiliary-variable nonlinear ICA, termed Generalized Contrastive Learning (GCL) (Hyvarinen et al., 2019). GCL uses a conditionally factorizing source distribution (given auxiliary variable u): $\log p(\mathbf{s}|u)$ is a sum of components $q_i(s_i, u)$:

$$\log p(\mathbf{s}|u) = \sum_{i} q_i(s_i, u) \tag{50}$$

For this generalized model, Hyvarinen et al. (2019) define the following variability condition:

Assumption 3 (Assumption of Variability). For any $\mathbf{y} \in \mathbb{R}^n$ (used as a drop-in replacement for the sources \mathbf{s}), there exist 2n+1 values for the auxiliary variable \mathbf{u} , denoted by \mathbf{u}_j , $j=0\ldots 2n$ such that the 2n vectors in \mathbb{R}^{2n} given by

$$(\mathbf{w}(\mathbf{y}, \mathbf{u}_1) - \mathbf{w}(\mathbf{y}, \mathbf{u}_0)), (\mathbf{w}(\mathbf{y}, \mathbf{u}_2) - \mathbf{w}(\mathbf{y}, \mathbf{u}_0)) \dots, (\mathbf{w}(\mathbf{y}, \mathbf{u}_{2n}) - \mathbf{w}(\mathbf{y}, \mathbf{u}_0))$$

with

$$\mathbf{w}(\mathbf{y}, \mathbf{u}) = \left(\frac{\partial q_1\left(y_1, \mathbf{u}\right)}{\partial y_1}, \dots, \frac{\partial q_n\left(y_n, \mathbf{u}\right)}{\partial y_n}, \frac{\partial^2 q_1\left(y_1, \mathbf{u}\right)}{\partial y_1^2}, \dots, \frac{\partial^2 q_n\left(y_n, \mathbf{u}\right)}{\partial y_n^2}\right)$$

are linearly independent.

Assum. 3 constrains the components of the first- and second derivatives of the functions constituting the sources' conditional log-density, given the auxiliary variable **u**. As the authors write: "[Assum. 3] is basically saying that the auxiliary variable must have a sufficiently strong and diverse effect on the distributions of the independent components."

We state the required assumptions for the identifiability of GCL, adapted from (Hyvarinen et al., 2019, Thm. 1):

Assumption 4 (Auxiliary-variable ICA with conditionally independent sources (GCL)). We assume the following for latent factors z, observations x, generative model g, encoder f (parametrized by a neural network), linear map W with (f, W) solving a multinomial regression problem:

- 1. The observations are generated with a diffeomorphism g: x = g(z), where $\dim x = \dim z = d$
- 2. The source components z_i are conditionally independent, given a fully observed, m-dimensional random variable (RV) \mathbf{u} , i.e.,

$$\log p(\mathbf{z}|\mathbf{u}) = \sum_{i} q_i(z_i, \mathbf{u}), \tag{51}$$

- 3. The conditional log-pdf q_i is sufficiently smooth as a function of z_i for any fixed \mathbf{u}
- 4. Assum. 5 holds
- 5. the multinomial regression function

$$r(\boldsymbol{x}, \mathbf{u}) = \sum_{i=1}^{n} \psi_i(f_i(\boldsymbol{x}), \mathbf{u}), \tag{52}$$

discriminating (\mathbf{x}, \mathbf{u}) vs $(\mathbf{x}, \mathbf{u}^*)$ has universal approximation capability, both for ψ_i and a diffeomorphic $\mathbf{f} = (f_1, \dots, f_n)$ (parametrized by a neural network)

When Assum. 4 holds, Hyvarinen et al. (2019) showed identifiability up to component-wise invertible transformations.

For the special case when the conditional distribution comes from the exponential family (in the case of our chosen vMF conditional, the distribution has order one), Assum. 4 turns into a simpler form (Assum. 5).

B.2 PARAMETRIC INSTANCE DISCRIMINATION (DIET) AND TIME-CONTRASTIVE LEARNING (TCL)

Arbitrary labels: time and sample index As Hyvarinen et al. (2019) note in (Hyvarinen et al., 2019, 5.4), $\bf u$ can stand for many types of additional information. TCL uses the time index, which is assumed to be a RV. Importantly, an arbitrarily defined class label, such as in DIET, can serve the same purpose. In this case, we denote the auxiliary variable u=c

Adapting the assumptions between TCL and DIET. The only reason we cannot apply (Hyvarinen et al., 2019, Thm. 1) is that our exponential family has order one, violating Assum. 3. This fact, however, shows our theory's consistency as we cannot go beyond identifiability up to linear (orthogonal or affine) transformation.

To fit our theory into the ICA family of methods, we note that modeling the DGP in DIET with a cluster-centric approach, we naturally fit most of the ICA assumptions. To compare our Assums. 1C to all the assumptions used for (Hyvarinen et al., 2019, Thm. 3) (cf. Assum. 4), we note that the vMF distribution belongs to the exponential family, and that requiring that the cluster vectors form an affine generator system (cf. Appx. A.1 for a definition and properties) satisfies the special case of the general sufficient variability Assum. 3 condition:

Assumption 5 (Sufficient variability). *Define the modulation parameter matrix* $\mathbf{L} \in \mathbb{R}^{(E-1) \times dk}$ *for* d-dimensional exponential family distributions of order k with rows as:

$$[\mathbf{L}]_{j:} = (\boldsymbol{\theta}^j - \boldsymbol{\theta}^0)^{\top} \tag{53}$$

$$\boldsymbol{\theta}^j = [\theta_{11}^j, \dots, \theta_{dk}^j]. \tag{54}$$

Then, sufficient variability means that $rank(\mathbf{L}) = dk$, i.e., the modulation parameter matrix has full **column** rank.

To see how a vMF fulfills Assum. 5, consider that the log-pdf $q_i(z_i, c)$ comes from a conditional exponential family, i.e.:

$$q_i(z_i, c) = \sum_{j=1}^{k} [\tilde{q}_{ij}(z_i) \, \theta_{ij}(c)] - \log N_i(c) + \log Q_i(z_i), \tag{55}$$

$$= \alpha \langle \boldsymbol{v}_c, \boldsymbol{z} \rangle + \log C_d(\alpha) \tag{56}$$

where k is the order of the exponential family, N_i is the normalizing constant, Q_i the base measure, \tilde{q}_i is the sufficient statistics, and the modulation parameters $\theta_i := \theta_i(c)$ depend on c. In our cluster-centric vMF conditional in (2), k=1 (i.e., we can drop the j index) and $\theta_i(c) = v_c$. This corresponds to (56) above, where $C_d(\alpha)$ is the concentration- and dimension-dependent normalization constant.

As our DGP assumes that the cluster vectors form an affine generator system, and in the above Eq. (55) the cluster vectors take the role of $\theta_{ij}(c)$, we can prove that our DGP fulfils Assum. 5.

Lemma 2 (The cluster-based DIET DGP is sufficiently variable). Assuming that the cluster-vectors form an affine generator system (Assums. 1C), then the modulation parameter matrix \mathbf{L} (defined in Assum. 5) formed by the cluster vectors $\mathbf{v}_c - \mathbf{v}_a$ has full column rank.

Proof. First we need to show that the cluster vectors v_c have the same role as $\theta_{ij}(c)$. The derivative of the log-pdf of the vMF distribution in (56) w.r.t. z is the exponent in the DIET conditional (we can differentiate for non-normalized z, which is the case for auxiliary-bvariable ICA).

$$\frac{\partial}{\partial z} [\alpha \langle \boldsymbol{v}_c, \boldsymbol{z} \rangle + \log C_d(\alpha)] = \alpha \boldsymbol{v}_c$$
 (57)

Then, we need d+1 cluster vectors to use one as a pivot to calculate \mathbf{L} as defined in Assum. 5. By Lem. 1, this new set of vectors (i.e., offset by \mathbf{v}_a , expressed as $\mathbf{v}_c - \mathbf{v}_a$) also forms a generator system of \mathbb{R}^d , which implies that \mathbf{L} has rank d, concluding the proof.

To apply (Hyvarinen et al., 2019, Thm. 3) to recover the identifiability result of TCL, we need to show that our setting can solve the regression problem defined in Assum. 4. What we will show, w.l.o.g., is that our regression function akin to (Hyvarinen et al., 2019, (11)) does not have an auxiliary-variable dependent constant.

Lemma 3 (Regression function). The regression function in (Hyvarinen et al., 2019, Thm. 3), which solves the multiclass classification problem, consists of three items: 1) a scalar product of vector-valued functions of either z or c, and scalar-valued functions of 2) z and 3) c. Our DGP and neural network pipeline used for learning can also match this regression function, by choosing a pivot (zero) value for the c-dependent scalar function. This is without loss of generality.

Proof. In Thm. 1, the identifiability of the cluster vectors is up to an affine transformation, where the bias is denoted by ψ . Calculating the scalar product of the learned cluster vector with the learned latents yields two terms:

- 1. a scalar product term between z- and c-dependent vectors; and
- 2. a $\psi \cdot h(z)$ term, which depends only on z

Comparing to (Hyvarinen et al., 2019, Eq. (11)), we see that a c-dependent scalar function is missing. Following the common practice in multinomial regression, we can, w.l.o.g., arbitrarily choose the pivot value of the c-dependent scalar function to be 0, thus we do not need that term. This yields the following expression for the regression function:

$$r(\boldsymbol{x},c) = \boldsymbol{h}(\boldsymbol{x})^{\top} \tilde{\boldsymbol{w}}_c = \boldsymbol{h}(\boldsymbol{x})^{\top} (A\boldsymbol{v}_c + \boldsymbol{\psi}) = \boldsymbol{h}(\boldsymbol{x})^{\top} A\boldsymbol{v}_c + \boldsymbol{h}(\boldsymbol{x})^{\top} \boldsymbol{\psi}$$
 (58)

$$= \boldsymbol{h}(\boldsymbol{x})^{\top} \mathcal{A} \boldsymbol{v}_c + a(\boldsymbol{x}), \tag{59}$$

where h is linear, so the first term depends on both x, c, the second term a(x) only on x, and we can choose (as usual practice in MLR), w.l.o.g., b(c) = 0, which concludes the proof.

B.3 THE RELATIONSHIP BETWEEN INFONCE AND DIET

Last, we show how DIET relates to InfoNCE, where we reframe InfoNCE in form of instance disrimination. InfoNCE optimizes the cross entropy between the true conditional of the underlying DGP (a vMF distribution) and the approximate conditional parametrized by an encoder network. This cross entropy can be formulated as a loss for an N-class classification problem, where N is the dataset size:

$$\mathcal{L} = \sum_{i=1}^{B} CE(q(\boldsymbol{x}_{i}^{+}), \mathbf{e}_{i}) \quad \text{s.t.} \quad q_{k}(\boldsymbol{x}_{i}^{+}) = \frac{\exp\left(\boldsymbol{f}(\boldsymbol{x}_{i}^{+})^{\top} \boldsymbol{f}(\boldsymbol{x}_{k})\right)}{\sum_{b=1...B} \exp\left(\boldsymbol{f}(\boldsymbol{x}_{i}^{+})^{\top} \boldsymbol{f}(\boldsymbol{x}_{b})\right)}, \tag{60}$$

where \mathbf{e}_i is the i^{th} unit vector, encoding the class label in a one-hot fashion, and \mathbf{x}_i^+ denotes the positive pairs. Note that the last part is simply the standard softmax $\sigma(.)$ over the innner product $(f(\mathbf{x}_i^+)^\top f(\mathbf{x}_k))$. To go from InfoNCE to DIET, we need to make the following modifications:

- 1. Sum over the whole dataset N, not just the batch B.
- 2. Replace the encoding of the anchor sample $f(x_k)$ with a learnable linear projection W, i.e., setting $q(x_i^+) = \sigma(Wf(x_i^+))$

A remaining difference to the original DIET formulation is that InfoNCE assumes unit-normalized features. However, our theory (cf. Thm. 1C) can accommodate unit-normalized vectors, so this is not a problem.

Let (x_n, x_n^+) be positive pair for sample n and let there be N samples in total. The InfoNCE loss is equivalent to a multi-class N-pair loss of the form:

$$\mathcal{L} = \sum_{i=1}^{B} CE(q(\boldsymbol{x}_{i}^{+}), \mathbf{e}_{i}) \quad \text{s.t.} \quad q_{k}(\boldsymbol{x}_{i}^{+}) = \frac{\exp(\boldsymbol{f}(\boldsymbol{x}_{i}^{+})^{\top} \boldsymbol{f}(\boldsymbol{x}_{k}))}{\sum_{b=1...B} \exp(\boldsymbol{f}(\boldsymbol{x}_{i}^{+})^{\top} \boldsymbol{f}(\boldsymbol{x}_{b}))}.$$
 (61)

Now instead of having mini-batches of size B, we take the loss over the whole dataset:

$$\mathcal{L} = \sum_{i=1}^{N} CE(q(\boldsymbol{x}_{i}^{+}), \mathbf{e}_{i}) \quad \text{s.t.} \quad q_{k}(\boldsymbol{x}_{i}^{+}) = \frac{\exp(\boldsymbol{f}(\boldsymbol{x}_{i}^{+})^{\top} \boldsymbol{f}(\boldsymbol{x}_{k}))}{\sum_{b=1...N} \exp(\boldsymbol{f}(\boldsymbol{x}_{i}^{+})^{\top} \boldsymbol{f}(\boldsymbol{x}_{b}))}.$$
 (62)

Next, replace $f(x_k)$ with a learnt and normalized weight vector w_k :

$$\mathcal{L} = \sum_{i=1}^{N} CE(q(\boldsymbol{x}_{i}^{+}), \mathbf{e}_{i}) \quad \text{s.t.} \quad q_{k}(\boldsymbol{x}_{i}^{+}) = \frac{\exp(\boldsymbol{f}(\boldsymbol{x}_{i}^{+})^{\top} \boldsymbol{w}_{k})}{\sum_{b=1...N} \exp(\boldsymbol{f}(\boldsymbol{x}_{i}^{+})^{\top} \boldsymbol{w}_{b})}.$$
 (63)

Note that the last part is simply the standard softmax $\sigma(.)$ over a linear projection:

$$\mathcal{L} = \sum_{i=1}^{N} CE(q(\boldsymbol{x}_{i}^{+}), \boldsymbol{e}_{i}) \quad \text{s.t.} \quad q(\boldsymbol{x}_{i}^{+}) = \sigma(\boldsymbol{W}\boldsymbol{f}(\boldsymbol{x}_{i}^{+}))$$
(64)

where W is the projection matrix for which the k^{th} row corresponds to w_k . Since i in this case corresponds to the sample index in the dataset, we recovered DIET up to normalization, and so W is simply the linear classifier.

C ADDITIONAL EXPERIMENTAL RESULTS

In Tab. 5, we present additional ablation studies exploring the effect of varying the levels of concentration for v_c across the unit hyper-sphere. We do not observe any significant impact on the R^2 scores from more concentrated cluster centroids v_c .

Table 5: Identifiability in the synthetic setup. Mean \pm standard deviation across 5 random seeds. Settings that match our theoretical assumptions are $\sqrt{}$. We report the R^2 score for linear mappings, $\tilde{z} \to z$ and $w_i \to v_c$ for cases with normalized (o) and unormalized (a) w_i . For unormalized w_i , we verify that mappings $\tilde{z} \to z$ are orthogonal by reporting the mean absolute error between their singular values and those of an orthogonal transformation.

			normalized w_i cases $R_o^2(\uparrow)$ MAE $_o(\downarrow)$			U		
$N d \mathscr{C} p(\boldsymbol{v}_c)$	$p(\boldsymbol{z} \boldsymbol{v}_c)$	M.						
10^3 5 100 Uniform	$vMF(\kappa = 10)$	√	98.6±0.01	$99.9_{\pm 0.01}$	0.01±0.00	0.00±0.00	99.0±0.00	$99.9_{\pm 0.00}$
10^3 5 100 Laplace 10^3 5 100 Normal								

D ACRONYMS

DGP data generating process **PID** parametric instance discrimination

GCL Generalized Contrastive Learning RV random variable

ICA Independent Component Analysis SSL self-supervised learning

LVM latent variable model TCL Time-Contrastive Learning

MAE Mean Absolute Error vMF von Mises-Fisher

E NOMENCLATURE

 R^2 coefficient of determination S hypersphere